ALL INDIA INSTITUTE OF MEDICAL SCIENCES New Delhi

PROSPECTUS







2019

MBBS Course

Prospectus prepared and released by AIIMS New Delhi and includes details for the Entrance Examination for MBBS Course of AIIMS:

- · New Delhi
- Bhopal
- Deogarh
- Jodhpur
- Mangalagiri (Guntur)
- Patna
- Raipur
- Telangana

- . Bathinda
- . Bhubaneswar
- .Gorakhpur
- . Kalyani
- . Nagpur
- . Rae Bareli
- . Rishikesh















All India Institute of Medical Scie**nces** Mangalagiri, Guntur Andhra Pradesh

All India Institute of Medical Sciences Nagpur Maharashtra

All India Institute of Medical Sciences

Bhatinda

Punjab

All India Institute of Medical Sciences

Deogarh Jharkhand All India Institute of Medical Sciences Gorakhpur Utter Pradesh

All India Institute of Medical Sciences Kalyani West Bengal

All India Institute of Medical Sciences Rae Bareli Utter Pradesh

All India Institute of Medical Sciences Telangana Hyderabad



All India Institute of Medical Sciences Ansari Nagar New Delhi 110608 Web site: www.aiims.edu



All India Institute of Medical Sciences Bhopal, Saket Nagar Bhopal 462020, Madhya Pradesh Web site: www.aiimsbhopal.edu.in



All India Institute of Medical Sciences Bhubaneswar Sijua, Ptarpada Bhubaneswar 751019, Odisha Web site: www.aiimsbhubaneswar.edu.in



All India Institute of Medical Sciences Jodhpur, Basni Industrial Area 2 Jodhpur 342005, Rajasthan Web site: www.aiimsjodhpur.edu.in



All India Institute of Medical Sciences Patna Phulwarisharif Patna 801505, Bihar

Web site: www.aiimspatna.org



All India Institute of Medical Sciences Raipur Tatibandh, GE Road Raipur 492099, Chattisgarh Web site: www.aiimsraipur.edu.in



All India Institute of Medical Sciences Rishikesh Virbhadra Road

Rishikesh 249201, Uttarakhand Web site: www.aiimsrishikesh.edu.in

TEMPORARY CAMPUS:

Siddhartha Medical College Ring Road , Gunadala Vijayawada 520008 Andhra Pradesh

TEMPORARY CAMPUS:

Government Medical College Near Hanuman Nagar Nagpur 440009, Maharashtra

TEMPORARY CAMPUS:

Government Medical College Harbans Nagar, Nacchatar Nagar, Bathinda, Punjab-151005

TEMPORARY CAMPUS:

AIIMS, Deogarh Ramsagar, Jharkhand-814152

TEMPORARY CAMPUS:

Government Medical College Kunraghat, Gorakhpur, Uttar Pradesh-273008

TEMPORARY CAMPUS:

Government Medical College Kalyani Rd, Basanta Pur, West Bengal- 741245

TEMPORARY CAMPUS:

Government Medical College OPD Building, SH-13A, Munshiganj, Uttar Pradesh-229405

TEMPORARY CAMPUS:

AIIMS College Bibi Nagar, Hyderabad, Yadadri Bhuvanagiri District, Telangana,



	IMPORTANT DATES AT A GLANCE							
SL.No.	Activity	Scheduled Dates						
	APPLICATION AND REGI	STRATION						
1	Basic Registration (PAAR) for MBBS-2019	30 th November, 2018 to 14th January, 2019 (5:00 PM)						
2	Status update of Basic Registration	16 th January, 2019						
3	Correction of deficiency in Basic Registration	17.01.2019 to 22.01.2019 (5:00 PM)						
4	Final Status of Basic Registration for MBBS-2019	25.01.2019						
5	Uploading of Prospectus	29.01.2019						
6	Generation of Code for payment of fees and city choice for MBBS-2019(only for those with verified basic registration)	29.01.2019 - 17.02.2019 (05:00 P.M.)						
7	Final Registration (Payment of fees and city choice) (only for those with verified basic registration and release of Generation of Code)	21.02.2019 - 12.03.2019 (05:00 P.M.)						
8	Hosting / Uploading the Admit Cards on AIIMS website www.aiimsexams.org	Wednesday, 15th May, 2019						
	ONLINE (COMPUTER BASED TEST) MODE	ENTRANCE EXAMINATION						
9	Date of Entrance Examination Saturday 25 th N	lay, 2019 & Sunday, 26 th May, 2019 (Two Shifts per day)*						
	*Number of shifts may vary depending on num	ber of applicants and or / logistics etc.						
10	Expected date of Declaration of Result	Wednesday, 12 th June, 2019						
	ONLINE SEAT ALLOCATION COU	NSELING SCHEDULE						
11	The Schedule of Online seat allocation Counselling (Please check website www.aiimsexams.org regular							
	ORIENTATION & ACADEMIC PROGRAM	MME AT AIIMS, NEW DELHI						
12	General Orientation of New Batch including visit to CRHSP Ballabhgarh Community Development Blo							
13	Orientation Programme by CREST- 7 days	11 th to 17 th July, 2019						
14	Teacher Mentors Programme Interactive Session/Feback session about orientation Programme for 1 day	TX" IIIIV /IIIU						
15.	Candidates leave	19 th July to 31 st July, 2019						
16.	Academic Programme [Classes begin]	1 st August, 2019						
	ADMISSION TO FOURTEEN	OTHER AIMS						
17.	Admission details will be available on the websites of respective institutions Please contact respective AIIMS for details	Expected in August, 2019						

ANNOUNCEMENT OF RESULTS

Results will be announced on the website <u>www.aiimsexams.org</u> of AIIMS, New Delhi and also on the websites of other AIIMS. Results shall not be communicated on phone or other means individually.

IMPORTANT INFORMATION

All announcements/updates/addendums/corrigendum will be made available on www.aiimsexams.org
ONLY and therefore all applicants must visit the website regularly and check the MBBS link

	APPLICATION & REGISTRATION FEES							
S No	Category	Fees	Transaction Charges	TOTAL				
1	General	₹ 1500.00	As Applicable	₹1500.00 +Transaction Fees (as applicable)				
2	Other Backward Classes [OBC : Both Creamy and Non-creamy Layers]	₹ 1500.00	As Applicable	₹1500.00 +Transaction Fees (as applicable)				
3	Scheduled Caste [SC]	₹1200.00	As Applicable	₹1200.00 +Transaction Fees (as applicable)				
4	Scheduled Tribe [ST]	₹1200.00	As Applicable	₹1200.00 +Transaction Fees (as applicable)				
5	Persons with Bench-mark	EXEMPTED	Not	NIL				

The payment of fees accepted by digital mode ONLY through credit card/debit card/Net Banking

Applicable

REGISTRATION & SUBMISSION OF APPLICATION FORM

- 1. The AIMS, New Delhi has introduced Prospective Application Advanced Registration (PAAR) for online submission of application Form. In this process Basic Registration followed by Generation of Code and Final Registration are being completed by the Candidate. The details of PAAR are given on page No. Under the head to Procedure for submission of Application Form. In addition, following instructions to be taken care while filling all stages of are as unders application Form are under.
- 2. Carefully choose the category (UR/OBC/SC/ST/PWBD) during the form filling as the CATEGORY CANNOT BE CHANGED once the online payment of the fees is done. In Final Registration the city of examination is chosen by the candidate on first cum first serve basis, subject availability, and is confirmed only after receipt of the payment. The city once chosen cannot be changed. The shift shall be allotted by AIIMS, New Delhi. Hence applicants must be prepared to appear for the examination on either of the two days.
- 3. The OBC-NCL certificate must be valid for admission for Central Government Institutions. The date of validity of certificate shall be one day prior to the date of 1st Counselling/seat allocation.
- 4. The copy of all stages of application form should be kept till the completion of 1st July the admission process.
- 5. Incomplete registration forms shall be rejected.

disabilities [PWBD]

- 6. The status of application form (under review/accepted/rejected) will be displayed on MyPage tab after login. All candidates must regularly check their MyPage to update themselves regarding the status of their form. Not receiving an e-mail or SMS cannot be construed as excuses for not complying with registration and other requirements
- 7. In the event of rejection of the application form, no intimation will be provided and no correspondence/request for re-consideration, will be entertained.

EXAMINATION

- The Entrance Examination for All India Institute of Medical Sciences, New Delhi and fourteen other AIIMS for the session 2019 will be conducted through Online Computer Based Test (CBT) Examination ONLY.
- The Examination is proposed to be conducted in *two shift per day* in different cities all over India on Saturday, 25th May & Sunday, 26th May, 2019.
- Applicants may familiarize themselves with the method of Examination by taking the Mock Test available in the web site: www.aiimsexams.org after upload of Admit Card.
- Applicants are required to be prepared to appear in the Examination in either day and any shift as allotted.

CONTENTS

1.0 Introduction 1 2.0 AlIMS & Objective 1 3.0 Duration of Courses 2 4.0 Number of Seats and Reservation 2 4.1 Criteria for Other Backward Classes (NCL) 3 4.2 Criteria for Schedule Cast Schedule Tribe (SC/ST) 3 4.3 Criteria for Persons With Benchmark Disability (PWBD) 3 5.0 Eligibility 5 6.0 Guideline & Instruction for Application 5 7.0 Procedure for submission of Application 6 8.0 Competitive Entrance Examination 7 8.1 Type of Paper 7 8.2 Standard of Examination 7 8.1 Type of Paper 7 8.2 Standard of Examination Paper 7 8.3 Language of Question Paper 7 8.4 Examination Centres 7 8.5 General Instruction regarding appearing in the Examination 10 8.6 Scheme of Marking 11 8.7	Section		Page No.
3.0 Duration of Courses 4.0 Number of Seats and Reservation 4.1 Criteria for Other Backward Classes (NCL) 3 3 4.2 Criteria for Schedule Cast Schedule Tribe (SC/ST) 3 3 4.3 Criteria for Schedule Cast Schedule Tribe (SC/ST) 3 3 5.0 Eligibility 4 4 6.0 Guideline & Instruction for Application 5 7 7.0 Procedure for submission of Application 7.0 Procedure for submission of Application 7.1 Type of Paper 8.1 Type of Paper 8.2 Standard of Examination 7 7 8.1 Type of Paper 7 7 8.2 Standard of Examination 7 7 8.3 Standard of Examination 7 7 8.4 Examination Centres 8.5 General Instruction regarding appearing in the Examination 10 Scheme of Marking 8.7 Minimum cut-off-Scores 11 Minimum cut-off-Scores 11 Scheme of Marking 11 Scheme of Marking 8.9 Method of Resolving Ties 8.0 Direction of the step-by-step procedure for normalization and of merit/ranking 9.0 Online Counselling 9.0 Online Counselling 9.1 Merit List 18 19.0 Merit List 18 10.0 Declaration of Results 11.0 Anti Ragging Measures 19 11.1 Supreme Court rules regarding Anti Ragging 19 11.2 Arti Ragging Registration 19 12.2 Admission to AlliNS, New Delhi 20 12.1 Admission to AlliNS, New Delhi 21.2 Admission to procedure & date of joining 20 12.2 Fees & Other Payments 21.3 Semesters 21 12.4 Attendance 21 12.5 Examination in first MBBS 22 12.6 Examination in first MBBS 22 12.7 Weightage for Internal marks 22 12.8 Compulsory Rotatory Internship Training 22 12.9 Appendix 2: User Manual Important Instructions for Applicants Filling MBBS-2019 Online Application Form 18 19 10.1 Instruction for uploading Images 39 14 15 16 17 18 18 18 18 19 19 19 19 10 10 11 11 11 11 11 11 11 11 11 11 11	1.0	Introduction	1
3.0 Duration of Courses 4.0 Number of Seats and Reservation 4.1 Criteria for Other Backward Classes (NCL) 3 3 4.2 Criteria for Schedule Cast Schedule Tribe (SC/ST) 3 3 4.3 Criteria for Schedule Cast Schedule Tribe (SC/ST) 3 3 5.0 Eligibility 4 4 6.0 Guideline & Instruction for Application 5 7 7.0 Procedure for submission of Application 7.0 Procedure for submission of Application 7.1 Type of Paper 8.1 Type of Paper 8.2 Standard of Examination 7 7 8.1 Type of Paper 7 7 8.2 Standard of Examination 7 7 8.3 Standard of Examination 7 7 8.4 Examination Centres 8.5 General Instruction regarding appearing in the Examination 10 Scheme of Marking 8.7 Minimum cut-off-Scores 11 Minimum cut-off-Scores 11 Scheme of Marking 11 Scheme of Marking 8.9 Method of Resolving Ties 8.0 Direction of the step-by-step procedure for normalization and of merit/ranking 9.0 Online Counselling 9.0 Online Counselling 9.1 Merit List 18 19.0 Merit List 18 10.0 Declaration of Results 11.0 Anti Ragging Measures 19 11.1 Supreme Court rules regarding Anti Ragging 19 11.2 Arti Ragging Registration 19 12.2 Admission to AlliNS, New Delhi 20 12.1 Admission to AlliNS, New Delhi 21.2 Admission to procedure & date of joining 20 12.2 Fees & Other Payments 21.3 Semesters 21 12.4 Attendance 21 12.5 Examination in first MBBS 22 12.6 Examination in first MBBS 22 12.7 Weightage for Internal marks 22 12.8 Compulsory Rotatory Internship Training 22 12.9 Appendix 2: User Manual Important Instructions for Applicants Filling MBBS-2019 Online Application Form 18 19 10.1 Instruction for uploading Images 39 14 15 16 17 18 18 18 18 19 19 19 19 10 10 11 11 11 11 11 11 11 11 11 11 11	2.0	AIIMS & Objective	1
4.0 Number of Seats and Reservation 4.1 Criteria for Other Backward Classes (NCL) 3 4.2 Criteria for Schedulc Cast Schedulc Tribe (SC/ST) 3 5.0 Criteria for Persons With Benchmark Disability (PWBD) 3 5.0 Eligibility 4 6.0 Guideline & Instruction for Application 5 7.0 Procedure for submission of Application 6 8.0 Competitive Entrance Examination 7 7 8.1 Type of Paper 8.2 Standard of Examination 7 7 8.3 Language of Question Paper 8.4 Examination Centres 8.5 General Instruction regarding appearing in the Examination 8.6 Scheme of Marking 8.7 Milnimum curoff-Scores 8.8 Normalization Procedure 8.9 Method of Resolving Ties 8.10 Declaration of the step-by-step procedure for normalization and of merit/ranking 8.10 In AlliMS MBBS Entrance Examination - 2019 9.0 Online Counselling 9.1 Merit List 9.1 Merit List 18 10.0 Declaration of Results 11.1 Supreme Court rules regarding Anti Ragging 11.2 Anti Ragging Measures 11.2 Admission to AlliMS, New Delhi 12.1 Admission to AlliMS, New Delhi 12.2 Examination in first MBBS 12.1 Admission procedure & date of joining 12.2 Examination in first MBBS 12.3 Semesters 12.4 Attendance 12.5 Examination in first MBBS 12.6 Compulsory Rotatory Internal marks 12.7 Weightage for Internal marks 12.8 Compulsory Rotatory Internal procession 13.9 Instruction for uploading Images 14.4 Appendix 1: (State Codes) 15.4 Appendix 2: User Manual Important Instructions for Applicants Filling MBBS-2019 Online Appendix 3: For uploading mages 14.5 Appendix 2: User Manual Important Instructions for Applicants Filling MBBS-2019 Online Appendix 4: Procedure to be followed by candidates 15.6 Appendix 6: Sperified Disability 16.6 For Appendix	3.0		2
4.1 Criteria for Other Backward Classes (NCL) 4.2 Criteria for Schedule Cast Schedule Tribe (SC/ST) 3 3 4.3 Criteria for Persons With Benchmark Disability (PWBD) 5.0 Eligibility 4 4 6.0 Guideline & Instruction for Application 5 7 7.0 Procedure for submission of Application 8.1 Type of Paper 8.2 Standard of Examination 8.1 Type of Paper 8.2 Standard of Examination 8.3 Language of Question Paper 8.4 Examination Centres 8.5 General Instruction regarding appearing in the Examination 8.6 Scheme of Marking 8.7 Minimum cut-off-Scores 8.8 Normalization Procedure 8.9 Method of Resolving Ties 8.10 Minimum cut-off-Scores 8.11 Brief description of the step-by-step procedure for normalization and of merit/ranking in AlIMS MBBS Entrance Examination - 2019 9.0 Online Counselling 9.1 Merit List 10.0 Declaration of Results 11.1 Merit List 11.2 Anti Ragging Measures 11.3 Lypeme Court rules regarding Anti Ragging 11.4 Anti Ragging Registration 12.2 Anti Ragging Registration 12.3 Semesters 12.4 Attendance 12.5 Examination in first MBBS 12.6 Attempts 12.7 Weightage for Internal marks 12.8 Compulsory Rotatory Internship Training 12.8 Appendix S. Specified Disability 12.9 Appendix S. Type Clied of Special Propriets of Appendix S. Papendix S. Pa			
4.2 Criteria for Schedule Cast Schedule Tribe (SC/ST) 4.3 Criteria for Persons With Benchmark Disability (PWBD) 5.0 Eligibility 6.0 Guideline & Instruction for Application 7.0 Procedure for submission of Application 8.0 Competitive Entrance Examination 7.1 Type of Paper 8.1 Type of Paper 8.2 Standard of Examination 7.2 Standard of Examination 7.3 Language of Question Paper 8.4 Examination Centres 8.5 General Instruction regarding appearing in the Examination 8.6 Scheme of Marking 8.7 Minimum cut-off-Scores 8.8 Normalization Procedure 8.9 Method of Resolving Ties 8.9 Method of Resolving Ties 8.9 Method of Resolving Ties 8.10 Declaration of the step-by-step procedure for normalization and of merit/ranking in AlIMS MBBS Entrance Examination - 2019 9.0 Online Counselling 9.1 Merit List 10.0 Declaration of Results 11.1 Supreme Court rules regarding Anti Ragging 11.2 Anti Ragging Measures 11.2 Anti Ragging Measures 12.1 Admission to AlIMS, New Delhi 12.2 Fees & Other Payments 12.3 Semesters 21 22.4 Attendance 23.5 Compulsory Rotatory Internal marks 24.6 Attempts 25.7 Leading MBBS-2019 Online Counsory Internal marks 26.7 Leading MBBS-2019 Online Counsory Internal marks 27.8 Leading Standard MBBS-2019 Online Counsory Internal marks 12.9 Ees & Other Payments 12.1 Admission to AlIMS, New Delhi 12.2 Fees & Other Payments 12.3 Semesters 12.4 Attendance 12.5 Examination in first MBBS 12.6 Attempts 12.7 Weightage for Internal marks 12.8 Compulsory Rotatory Internship Training 12.9 Leading Standard MBBS-2019 Online Counsory Papendix Cispecified Disability 13.4 Appendix 1: State Codes) 14.5 Appendix 2: User Manual Important Instructions for Applicants Filling MBBS-2019 Online Appendix 6: Specified Disability 14.6 Active Performa for Other Backward Classes (OBC) Certificate 15.6 Appendix 6: Specified Disability 16.6 Gef	_		
4.3 Criteria for Persons With Benchmark Disability (PWBD) 5.0 Eligibility 4 4 6.0 Guideline & Instruction for Application 7.0 Procedure for submission of Application 8.0 Competitive Entrance Examination 7.1 Type of Paper 7.2 Standard of Examination 7.2 Examination 7.3 Language of Question Paper 7.4 Examination Centres 7.5 Examination Centres 8.5 General Instruction regarding appearing in the Examination 8.6 Scheme of Marking 8.7 Minimum cut-off-Scores 11 Secondary Method of Resolving Ties 8.8 Normalization Procedure 8.9 Method of Resolving Ties 8.10 Brief description of the step-by-step procedure for normalization and of merit/ranking in AIIMS MBBS Entrance Examination - 2019 9.0 Online Counselling 9.1 Merit List 10.0 Declaration of Results 11.0 Anti Ragging Measures 11.1 Supreme Court rules regarding Anti Ragging 11.2 Anti Ragging Registration 11.2 Anti Ragging Registration 12.2 Fees & Other Payments 12.3 Semesters 12.1 Admission to AIIMS, New Delhi 12.2 Fees & Other Payments 12.3 Semesters 12.4 Attendance 12.5 Examination in first MBBS 12.6 Attempts 12.7 Weightage for Internal marks 12.8 Compulsory Rotatory Internship Training 12.9 Appendix 1: (State Codes) 12.1 Appendix 1: (State Codes) 12.2 Appendix 2: User Manual Important Instructions for Applicants Filling MBBS-2019 Online Application Form 12.3 Appendix 3: For uploading Images 12.4 Appendix 5: Specified Disability 12.5 Appendix 6: Specified Disability 12.6 Appendix 6: Specified Disability 12.7 Performa for Other Backward Classes (OBC) Certificate 12.8 Compulsory Rotatory Internship Training 12.9 Appendix 6: Specified Disability 12.0 Appendix 6:	4.2		3
5.0 Eligibility 6.0 Guideline & Instruction for Application 5.1 Guideline & Instruction for Application 8.0 Competitive Entrance Examination 7.1 Pyce of Paper 8.1 Type of Paper 8.2 Standard of Examination 7.8.3 Language of Question Paper 8.3 Language of Question Paper 8.4 Examination Centres 7. 8.5 General instruction regarding appearing in the Examination 8.6 Scheme of Marking 8.7 Minimum cut-off-Scores 8.8 Normalization Procedure 8.9 Method of Resolving Ties 8.9 Method of Resolving Ties 8.10 Brief description of the step-by-step procedure for normalization and of merit/ranking in AIIMS MBBS Entrance Examination - 2019 9.0 Online Counselling 8.10 Merit List 8.10 Declaration of Results 11.0 Declaration of Results 11.1 Supreme Court rules regarding Anti Ragging 11.2 Anti Ragging Measures 11.3 Lypreme Court rules regarding Anti Ragging 11.4 Admission to AIIMS, New Delhi 12.2 Fees & Other Payments 12.3 Semesters 12.4 Attendance 12.5 Examination in first MBBS 12.6 Attempts 12.7 Weightage for Internal marks 12.8 Compulsory Rotatory Internship Training 12.9 Language of Question History Internship Training 12.1 Appendix 1: (State Codes) 12.2 Fees & Other Payments 12.3 Appendix 3: For uploading Images 12.4 Appendix 3: For uploading Images 12.5 Examination for Acceptable Photograph 12.6 Appendix 3: For uploading Images 12.7 Appendix 3: For uploading Images 12.8 Instruction for uploading Thumb Impression 12.9 Appendix 3: For uploading Thumb Impression 12.1 Appendix 5: Specified Disability 12.6 Acceptable Photograph 13.7 Appendix 6: Specified Disability 14.8 Appendix 6: Specified Disability 15.9 Experiments 16.6 Competitive England Instruction for Applicators 17.9 Performa for Other Backward Classes (OBC) Certificate 18.6 Competitive England Instruction for England Instruction for Geoff 18.8 Appendix 6: Specified Disability 18.6 Competitive England Instruction for Class of Cobc. Certificate			
6.0 Guideline & Instruction for Application 7.0 Procedure for submission of Application 8.1 Type of Paper 7.8.1 Type of Paper 7.8.2 Standard of Examination 7.7 Ranguage of Question Paper 8.3 Language of Question Paper 8.4 Examination Centres 7.7 Ranguage of Question Paper 8.5 General Instruction regarding appearing in the Examination 8.6 Scheme of Marking 8.7 Minimum cut-off-Scores 8.8 Normalization Procedure 8.9 Method of Resolving Ties 8.10 In AlliMS MBBS Entrance Examination - 2019 9.0 Online Counselling 9.1 Merit List 18 18 10.0 Declaration of Results 11.1 Supreme Court rules regarding Anti Ragging 11.2 Anti Ragging Reasures 11.1 Supreme Court rules regarding Anti Ragging 11.2 Anti Ragging Registration 12.1 Admission to AlliMS, New Delhi 12.2 Fees & Other Payments 12.3 Semesters 12.4 Attempts 12.5 Examination in first MBBS 12.6 Attempts 12.7 Weightage for Internal marks 12.8 Compulsory Rotatory Internship Training 12.9 Appendix 2: User Manual Important Instructions for Applicants Filling MBBS-2019 Onlinstruction for uploading Images 13.3 Instruction for uploading Images 14.4 Appendix 3: For uploading Images 15.5 Instruction for uploading Images 16.6 Appendix 6: Specified Disability 16.6 Fer Performa for Other Backward Classes (OBC) Certificate 17.5 Performa for Other Backward Classes (OBC) Certificate			
7.0 Procedure for submission of Application 8.0 Competitive Entrance Examination 7 8.1 Type of Paper 7 8.2 Standard of Examination 7 8.3 Language of Question Paper 7 8.4 Examination Centres 7 8.5 General Instruction regarding appearing in the Examination 10 8.6 Scheme of Marking 11 8.7 Minimum cut-off-Scores 11 8.8 Normalization Procedure 11 8.9 Method of Resolving Ties 12 8.10 Brief description of the step-by-step procedure for normalization and of merit/ranking in AIIMS MBBS Entrance Examination - 2019 9.0 Online Counselling 18 9.1 Merit List 10.0 Declaration of Results 11.0 Anti Ragging Measures 11.1 Supreme Court rules regarding Anti Ragging 11.2 Anti Ragging Registration 12.0 Admission to AIIMS, New Delhi 12.1 Admission procedure & date of joining 12.1 Admission procedure & date of joining 12.2 Fees & Other Payments 12.3 Semesters 12.4 Attendance 12.5 Examination in first MBBS 12.1 Papendix 2: User Manual Important Instructions for Applicants Filling MBBS-2019 Online Appendix 2: Ster Manual Important Instructions for Applicants Filling MBBS-2019 Online Appendix 2: User Manual Important Instructions for Applicants Filling MBBS-2019 Online Appendix 2: User Manual Important Instructions for Applicants Filling MBBS-2019 Online Appendix 2: User Manual Important Instructions for Applicants Filling MBBS-2019 Online Appendix 2: Ster Manual Important Instructions for Applicants Filling MBBS-2019 Online Appendix 2: User Manual Important Instructions for Applicants Filling MBBS-2019 Online Appendix 2: User Manual Important Instructions for Applicants Filling MBBS-2019 Online Appendix 2: Ster Manual Important Instructions for Applicants Filling MBBS-2019 Online Appendix 2: Ster Manual Important Instructions for Applicants Filling MBBS-2019 Online Appendix 2: Ster Manual Important Instructions for Applicants Filling MBBS-2019 Online Appendix 2: Ster Manual Important Instructions for Applicants Filling MBBS-2019 Online Appendix 6: Specified Disability 4 Appendix 6: Specified Disability 5 66-67 6 Performa for Other Backw			
8.0 Competitive Entrance Examination 7 8.1 Type of Paper 7 8.2 Standard of Examination 7 8.3 Language of Question Paper 7 8.4 Examination Centres 7 8.5 General Instruction regarding appearing in the Examination 10 8.6 Scheme of Marking 11 8.7 Minimum cut-off-Scores 11 8.8 Normalization Procedure 11 8.9 Method of Resolving Ties 12 8.10 Brief description of the step-by-step procedure for normalization and of merit/ranking in AlIMS MBBS Entrance Examination - 2019 12-16 9.0 Online Counselling 18 9.1 Merit List 18 10.0 Declaration of Results 19 11.0 Anti Ragging Measures 19 11.1 Supreme Court rules regarding Anti Ragging 19 11.1 Supreme Court rules regarding Anti Ragging 19 11.2 Anti Ragging Registration 19 12.0 Admission to AliMS, New Delhi 20 12.1 Admission procedure & date of joining 20 12.2 Fees & Other Payments 20 12.3 Semesters 21 12.4 Attendance 21 12.5 Examination in first MBBS 21 12.6 Attempts 21 12.7 Weightage for Internal marks 21 12.8 Compulsory Rotatory Internship Training 22 12.9 Appendix 2: User Manual Important Instructions for Applicants Filling MBBS-2019 Online Application Form 3 1.3 Instruction for uploading Images 3 1.4 Appendix 3: For uploading Images 3 1.5 Appendix 3: For uploading Images 3 1.5 Appendix 5: Familiarization with Online Examination 51-65 1.5 Appendix 5: Specified Disability 66-67 1.5 Performa for Other Backward Classes (OBC) Certificate 68			
8.1 Type of Paper 7 8.2 Standard of Examination 7 8.3 Language of Question Paper 7 8.4 Examination Centres 7 8.5 General Instruction regarding appearing in the Examination 10 8.6 Scheme of Marking 11 8.7 Minimum cut-off-Scores 11 8.9 Method of Resolving Ties 11 8.9 Method of Resolving Ties 12 8.10 Brief description of the step-by-step procedure for normalization and of merit/ranking in AllMS MBBS Entrance Examination - 2019 12-16 9.0 Online Counselling 18 9.1 Merit List 18 10.0 Declaration of Results 18 11.0 Anti Ragging Measures 19 11.1 Supreme Court rules regarding Anti Ragging 19 11.2 Anti Ragging Registration 19 12.0 Admission to AllMS, New Delhi 20 12.1 Admission to AllMS, New Delhi 20 12.2 Fees & Other Payments 20 12.3 Semesters 21 12.4 Attendance 21 12.5 Examination in first MBBS 21 12.6 Attempts 21 12.7 Weightage for Internal marks 22 12.8 Compulsory Rotatory Internship Training 22 12.9 Appendix 2: User Manual Important Instructions for Applicants Filling MBBS-2019 Online Application Form 48 1.3 Instruction for uploading Signature 49 1.4 Appendix 4: Procedure to be followed by candidates 50 1.5 Appendix 6: Specified Disability 66-67 1.6 Performa for Other Backward Classes (OBC) Certificate 66 1.5 Appendix 6: Specified Disability 66-67 1.6 Performa for Other Backward Classes (OBC) Certificate 66			
8.2 Standard of Examination 7 8.3 Language of Question Paper 7 8.4 Examination Centres 7 8.5 General Instruction regarding appearing in the Examination 10 8.6 Scheme of Marking 11 8.7 Minimum cut-off-Scores 11 8.8 Normalization Procedure 11 8.9 Method of Resolving Ties 12 8.10 Brief description of the step-by-step procedure for normalization and of merit/ranking in AlIMS MBBS Entrance Examination - 2019 12-16 9.0 Online Counselling 18 9.1 Merit List 18 10.0 Declaration of Results 19 11.0 Anti Ragging Measures 19 11.1 Supreme Court rules regarding Anti Ragging 19 11.2 Anti Ragging Registration 19 12.1 Admission to AlIMS, New Delhi 20 12.1 Admission to AlIMS, New Delhi 20 12.2 Fees & Other Payments 20 12.3 Semesters 21 12.4 Attendance 21 12.5 Examination in first MBBS 21 12.6 Attempts 22 12.7 Weightage for Internal marks 22 12.8 Compulsory Rotatory Internship Training 22 12.9 Appendix 1: (State Codes) 23 12 Appendix 2: User Manual Important Instructions for Applicants Filling MBBS-2019 Online Application Form 24 12.1 Instruction for Acceptable Photograph 25-66 12 Appendix 3: For uploading Images 39-44 12 Appendix 4: Procedure to be followed by candidates 50 12 Appendix 6: Specified Disability 66-67 12 Performa for Other Backward Classes (OBC) Certificate 68			
8.3 Language of Question Paper 7 8.4 Examination Centres 7 8.5 General Instruction regarding appearing in the Examination 10 8.6 Scheme of Marking 11 8.7 Minimum cut-off-Scores 11 8.8 Normalization Procedure 11 8.9 Method of Resolving Ties 12 8.10 In AllMS MBBS Entrance Examination - 2019 12 8.10 Online Counselling 18 9.1 Merit List 18 10. Declaration of Results 19 11.0 Anti Ragging Measures 19 11.1 Supreme Court rules regarding Anti Ragging 19 11.2 Anti Ragging Registration 19 12.0 Admission to AllMS, New Delhi 20 12.1 Admission procedure & date of joining 20 12.2 Fees & Other Payments 20 12.3 Semesters 21 12.4 Attendance 21 12.5 Examination in first MBBS 21 12.6 Attempts 21 12.7 Weightage for Internal marks 21 12.8 Compulsory Rotatory Internship Training 22 12.9 Appendix 2: User Manual Important Instructions for Applicants Filling MBBS-2019 Online Application Form A3 1 Rappendix 2: User Manual Important Instructions for Applicants Filling MBBS-2019 Online Appendix 3: For uploading Images 39-44 1-1 Assume 1-1 Instruction for uploading Signature 49 1-2 Appendix 6: Specified Disability 66-67 1-2 Performa for Other Backward Classes (OBC) Certificate 68	_		
8.4 Examination Centres 8.5 General Instruction regarding appearing in the Examination 8.6 Scheme of Marking 8.7 Minimum cut-off-Scores 8.8 Normalization Procedure 8.9 Method of Resolving Ties 8.10 Brief description of the step-by-step procedure for normalization and of merit/ranking in AlIMS MBBS Entrance Examination - 2019 9.0 Online Counselling 9.1 Merit List 10.0 Declaration of Results 11.0 Anti Ragging Measures 11.1 Supreme Court rules regarding Anti Ragging 11.2 Anti Ragging Registration 12.0 Admission to AlIMS, New Delhi 12.1 Admission procedure & date of joining 12.2 Fees & Other Payments 12.3 Semesters 12.1 Attendance 12.1 Semination in first MBBS 12.5 Examination in first MBBS 12.6 Attempts 12.7 Weightage for Internal marks 12.8 Compulsory Rotatory Internship Training 12.9 Appendix 2: User Manual Important Instructions for Applicants Filling MBBS-2019 Online Application Form 12.3 Instruction for uploading Images 12.4 Appendix 3: For uploading Images 12.5 Instruction for Acceptable Photograph 12.6 Appendix 4: Procedure to be followed by candidates 12.7 Appendix 4: Procedure to be followed by candidates 12.8 Appendix 5: Specified Disability 12.9 Performa for Other Backward Classes (OBC) Certificate 13.1 Certificate 14.2 Appendix 6: Specified Disability 15.6 Appendix 6: Specified Disability 15.7 Appendix 6: Specified Disability 15.7 Appendix 6: Specified Disability 15.7 Appendix 6: Specified Disability 16.6 Appendix 6: Specified Disability			
8.6 Scheme of Marking 11 8.7 Minimum cut-off-Scores 11 8.8 Normalization Procedure 11 8.9 Method of Resolving Ties 12 8.10 Brief description of the step-by-step procedure for normalization and of merit/ranking in AlIMS MBBS Entrance Examination - 2019 12-16 9.0 Online Counselling 18 9.1 Merit List 18 10.0 Declaration of Results 19 11.1 Supreme Court rules regarding Anti Ragging 19 11.2 Anti Ragging Measures 19 11.2 Anti Ragging Registration 19 12.0 Admission to AlIMS, New Delhi 20 12.1 Admission to AlIMS, New Delhi 20 12.2 Fees & Other Payments 20 12.3 Semesters 21 12.4 Attendance 21 12.5 Examination in first MBBS 21 12.6 Attempts 21 12.7 Weightage for Internal marks 22 12.8 Compulsory Rotatory Internship Training 22 12.9 Appendix 2: User Manual Important Instructions for Applicants Filling MBBS-2019 Online Application Form 48 13.3 Instruction for uploading Images 39-44 14.3.1 Instruction for uploading Thumb Impression 48 14.3.3 Instruction for uploading Thumb Impression 48 15.6 Appendix 4: Froe uploading Thumb Impression 48 15.6 Appendix 5: For uploading Signature 49 16.6 Appendix 5: Specified Disability 66-67 17.7 Performa for Other Backward Classes (OBC) Certificate 68			
8.6 Scheme of Marking 11 8.7 Minimum cut-off-Scores 11 8.8 Normalization Procedure 11 8.9 Method of Resolving Ties 12 8.10 Brief description of the step-by-step procedure for normalization and of merit/ranking in AlIMS MBBS Entrance Examination - 2019 12-16 9.0 Online Counselling 18 9.1 Merit List 18 10.0 Declaration of Results 19 11.1 Supreme Court rules regarding Anti Ragging 19 11.2 Anti Ragging Measures 19 11.2 Anti Ragging Registration 19 12.0 Admission to AlIMS, New Delhi 20 12.1 Admission to AlIMS, New Delhi 20 12.2 Fees & Other Payments 20 12.3 Semesters 21 12.4 Attendance 21 12.5 Examination in first MBBS 21 12.6 Attempts 21 12.7 Weightage for Internal marks 22 12.8 Compulsory Rotatory Internship Training 22 12.9 Appendix 2: User Manual Important Instructions for Applicants Filling MBBS-2019 Online Application Form 48 13.3 Instruction for uploading Images 39-44 14.3.1 Instruction for uploading Thumb Impression 48 14.3.3 Instruction for uploading Thumb Impression 48 15.6 Appendix 4: Froe uploading Thumb Impression 48 15.6 Appendix 5: For uploading Signature 49 16.6 Appendix 5: Specified Disability 66-67 17.7 Performa for Other Backward Classes (OBC) Certificate 68		1 111 111 111	10
8.7 Minimum cut-off-Scores 11 8.8 Normalization Procedure 11 8.9 Method of Resolving Ties 12 8.10 Brief description of the step-by-step procedure for normalization and of merit/ranking in AllIMS MBBS Entrance Examination - 2019 12-16 9.0 Online Counselling 18 9.1 Merit List 18 10.0 Declaration of Results 19 11.0 Anti Ragging Measures 19 11.1.1 Supreme Court rules regarding Anti Ragging 19 11.2 Anti Ragging Registration 19 12.0 Admission to AllIMS, New Delhi 20 12.1 Admission procedure & date of joining 20 12.2 Fees & Other Payments 20 12.3 Semesters 21 12.4 Attendance 21 12.5 Examination in first MBBS 21 12.6 Attempts 21 12.7 Weightage for Internal marks 22 12.8 Compulsory Rotatory Internship Training 22 Al Appendix 1: (State Codes) 23 Appendix 2: User Manual Important Instructions for Applicants Filling MBBS-2019 Online Application Form 24 A3.1 Instruction for uploading Images 39-44 A3.2 Instruction for uploading Images 49 A3.3 Instruction for uploading Thumb Impression 48 A3.3 Instruction for uploading Signature 49 Appendix 4: Procedure to be followed by candidates 50 A5 Appendix 5: Familiarization with Online Examination 51-65 A6 Appendix 6: Specified Disability 66-67 Performa for Other Backward Classes (OBC) Certificate 61			_
8.8 Normalization Procedure 8.9 Method of Resolving Ties 8.10 Brief description of the step-by-step procedure for normalization and of merit/ranking in AlIMS MBBS Entrance Examination - 2019 9.0 Online Counselling 9.1 Merit List 18 10.0 Declaration of Results 19 11.0 Anti Ragging Measures 19 11.1 Supreme Court rules regarding Anti Ragging 19 11.2 Anti Ragging Registration 11.2 Admission to AlIMS, New Delhi 12.0 Admission procedure & date of joining 12.1 Admission procedure & date of joining 12.2 Fees & Other Payments 12.3 Semesters 12.1 Attendance 12.5 Examination in first MBBS 21 12.6 Attempts 22 12.7 Weightage for Internal marks 22 12.8 Compulsory Rotatory Internship Training A1 Appendix 2: (State Codes) A2 Appendix 2: User Manual Important Instructions for Applicants Filling MBBS-2019 Online Application Form A3 Appendix 2: User Manual Important Instructions for Applicants Filling MBBS-2019 Online Application Form A3 Appendix 3: For uploading Images A3.1 Instruction for uploading Images A3.2 Instruction for uploading Thumb Impression A4 Appendix 4: Procedure to be followed by candidates A5 Appendix 5: Familiarization with Online Examination 51-65 A6 Appendix 6: Specified Disability 66-67 Performa for Other Backward Classes (OBC) Certificate			
8.9 Method of Resolving Ties 8.10 Brief description of the step-by-step procedure for normalization and of merit/ranking in AIIMS MBBS Entrance Examination - 2019 9.0 Online Counselling 9.1 Merit List 10.0 Declaration of Results 11.0 Anti Ragging Measures 11.1 Supreme Court rules regarding Anti Ragging 11.2 Anti Ragging Registration 12.0 Admission to AIIMS, New Delhi 12.1 Admission procedure & date of joining 12.1 Admission procedure & date of joining 12.2 Fees & Other Payments 12.3 Semesters 12.1 Attendance 12.4 Attendance 12.5 Examination in first MBBS 12.6 Attempts 12.7 Weightage for Internal marks 12.8 Compulsory Rotatory Internship Training A1 Appendix 1: (State Codes) A2 Appendix 2: User Manual Important Instructions for Applicants Filling MBBS-2019 Online Application Form A3 Appendix 3: For uploading Images A3.1 Instruction for Acceptable Photograph A4 Appendix 4: Procedure to be followed by candidates A5 Appendix 4: Procedure to be followed by candidates A6 Appendix 6: Specified Disability Performa for Other Backward Classes (OBC) Certificate 12.10.1 Instruction of the Rackward Classes (OBC) Certificate 12.1	_		
8.10 Brief description of the step-by-step procedure for normalization and of merit/ranking in AlIMS MBBS Entrance Examination - 2019 9.0 Online Counselling 9.1 Merit List 18 10.0 Declaration of Results 11.0 Anti Ragging Measures 19 11.1 Supreme Court rules regarding Anti Ragging 11.2 Anti Ragging Registration 12.0 Admission to AlIMS, New Delhi 12.1 Admission procedure & date of joining 12.2 Fees & Other Payments 20 12.3 Semesters 21 12.4 Attendance 21 12.5 Examination in first MBBS 21 12.6 Attempts 22 12.7 Weightage for Internal marks 22 12.8 Compulsory Rotatory Internship Training A1 Appendix 1: (State Codes) A2 Appendix 2: User Manual Important Instructions for Applicants Filling MBBS-2019 Online Application Form A3 Appendix 3: For uploading Images A4.1 Instruction for Acceptable Photograph A5.2 Instruction for uploading Thumb Impression A4 Appendix 4: Procedure to be followed by candidates A5 Appendix 6: Specified Disability Performa for Other Backward Classes (OBC) Certificate 68			
in AlIMS MBBS Entrance Examination - 2019 9.0 Online Counselling 9.1 Merit List 10.0 Declaration of Results 11.1 Anti Ragging Measures 11.1 Supreme Court rules regarding Anti Ragging 11.2 Anti Ragging Registration 12.0 Admission to AlIMS, New Delhi 12.1 Admission procedure & date of joining 12.2 Fees & Other Payments 12.3 Semesters 12.4 Attendance 12.5 Examination in first MBBS 12.6 Attempts 12.7 Weightage for Internal marks 12.8 Compulsory Rotatory Internship Training A1 Appendix 1: (State Codes) A2 Appendix 2: User Manual Important Instructions for Applicants Filling MBBS-2019 Online Application Form A3 Appendix 3: For uploading Images A3.1 Instruction for Acceptable Photograph A3.2 Instruction for uploading Thumb Impression A4 Appendix 4: Procedure to be followed by candidates A5 Appendix 5: Famillarization with Online Examination 51-65 A6 Appendix 6: Specified Disability Performa for Other Backward Classes (OBC) Certificate 19 18 18 18 18 18 18 18 19 19			
9.0 Online Counselling 9.1 Merit List 18 10.0 Declaration of Results 11.0 Anti Ragging Measures 11.1 Supreme Court rules regarding Anti Ragging 11.2 Anti Ragging Registration 11.2 Anti Ragging Registration 11.3 Admission to AlIMS, New Delhi 11.4 Admission procedure & date of joining 11.5 Fees & Other Payments 11.6 Attendance 11.7 Examination in first MBBS 11.8 Attendance 11.9 Attendance 11.9 Attendance 11.0 Attempts 11.0 Agpendix 1: (State Codes) 11.0 Appendix 1: (State Codes) 11.0 Appendix 2: User Manual Important Instructions for Applicants Filling MBBS-2019 Online Application Form 12.1 Appendix 3: For uploading Images 12.2 All Instruction for Acceptable Photograph 12.3 Appendix 4: Procedure to be followed by candidates 12.4 Appendix 5: Famillarization with Online Examination 12.5 Appendix 6: Specified Disability 12.6 Appendix 6: Specified Disability 12.7 Appendix 6: Specified Disability 12.8 Appendix 6: Specified Disability 12.9 Appendix 6: Specified Disability 12.0 Anti Ragging Measures 12.1 Appendix 6: Specified Disability 12.0 Admission of Results 12.0 Appendix 6: Specified Disability 12.0 Admission of Results 12.1 Appendix 6: Specified Disability 12.0 Admission of Results 12.0 Appendix 6: Specified Disability 12.0 Admission of Results 12.0 Appendix 6: Specified Disability 12.0 Admission of Results 12.0 Appendix 6: Specified Disability 12.0 Admission of Results 12.0 Appendix 6: Specified Disability 12.0 Appen	8.10		12-16
9.1 Merit List 10.0 Declaration of Results 11.0 Anti Ragging Measures 11.1 Supreme Court rules regarding Anti Ragging 11.2 Anti Ragging Registration 11.2 Anti Ragging Registration 12.0 Admission to AliMS, New Delhi 12.1 Admission procedure & date of joining 12.1 Admission procedure & date of joining 12.2 Fees & Other Payments 12.3 Semesters 12.4 Attendance 12.5 Examination in first MBBS 12.6 Attempts 12.7 Weightage for Internal marks 12.7 Weightage for Internal marks 12.8 Compulsory Rotatory Internship Training 12.8 Appendix 1: (State Codes) 12.9 Appendix 2: User Manual Important Instructions for Applicants Filling MBBS-2019 Online Application Form 12.8 Appendix 3: For uploading Images 12.9 And Appendix 3: For uploading Images 12.0 And Appendix 3: For uploading Thumb Impression 12.1 Appendix 4: Procedure to be followed by candidates 12.2 Appendix 4: Procedure to be followed by candidates 12.3 Appendix 5: Famillarization with Online Examination 12.4 Appendix 6: Specified Disability 12.5 Appendix 6: Specified Disability 13.6 Appendix 6: Specified Disability 14.6 Appendix 6: Specified Disability 15.7 Performa for Other Backward Classes (OBC) Certificate	9.0		18
11.0 Anti Ragging Measures 11.1 Supreme Court rules regarding Anti Ragging 11.2 Anti Ragging Registration 12.0 Admission to AlIMS, New Delhi 12.1 Admission procedure & date of joining 12.2 Fees & Other Payments 12.3 Semesters 12.4 Attendance 12.5 Examination in first MBBS 12.6 Attempts 12.7 Weightage for Internal marks 12.8 Compulsory Rotatory Internship Training 12.9 Appendix 1: (State Codes) 12.0 Appendix 2: User Manual Important Instructions for Applicants Filling MBBS-2019 Online Application Form 12.1 Instruction for Acceptable Photograph 12.2 Appendix 4: Procedure to be followed by candidates 12.3 Appendix 4: Procedure to be followed by candidates 12.4 Appendix 6: Specified Disability 12.5 Appendix 6: Specified Disability 12.6 Appendix 6: Specified Disability 12.7 Appendix 6: Specified Disability 12.8 Appendix 6: Specified Disability 12.9 Appendix 6: Specified Disability 12.0 Admission to AllMS, Regging 19. Appendix 6: Specified Disability 12.0 Admission to AllMS, New Delhi 19. Appendix 6: Specified Disability 12.0 Admission to AllMS, New Delhi 19. Appendix 6: Specified Disability 12.0 Admission to AllMS, New Delhi 19. Appendix 6: Specified Disability 12.0 Admission to AllMS, New Delhi 19. Appendix 6: Specified Disability 12.0 Admission to AllMS, New Delhi 19. Appendix 6: Specified Disability 12.0 Admission to AllMS, New Delhi 19. Appendix 6: Specified Disability 12.0 Admission to AllMS, New Delhi 19. Appendix 6: Specified Disability 12.0 Admission to AllMS, New Delhi 19. Appendix 6: Specified Disability 12.0 Append	9.1		18
11.1 Supreme Court rules regarding Anti Ragging 11.2 Anti Ragging Registration 12.0 Admission to AlIMS, New Delhi 12.1 Admission procedure & date of joining 12.2 Fees & Other Payments 12.3 Semesters 12.4 Attendance 12.5 Examination in first MBBS 12.6 Attempts 12.7 Weightage for Internal marks 12.8 Compulsory Rotatory Internship Training 12.9 Appendix 1: (State Codes) 12.0 Appendix 2: User Manual Important Instructions for Applicants Filling MBBS-2019 Online Application Form 12.4 Appendix 3: For uploading Images 12.5 Appendix 3: For uploading Images 12.6 Appendix 3: For uploading Thumb Impression 12.7 Appendix 3: For uploading Thumb Impression 12.8 Appendix 4:Procedure to be followed by candidates 12.9 Appendix 5:Famillarization with Online Examination 12.0 Date of the Suprementation of the Specified Disability 12.0 Date of the Suprementation of the Specified Disability 12.0 Date of the Suprementation of the Specified Disability 12.0 Date of the Suprementation of the Suprementation of the Specified Disability 12.0 Date of the Suprementation of the Suprementation of the Specified Disability 12.0 Date of the Suprementation of t	10.0	Declaration of Results	19
11.2Anti Ragging Registration1912.0Admission to AllMS, New Delhi2012.1Admission procedure & date of joining2012.2Fees & Other Payments2012.3Semesters2112.4Attendance2112.5Examination in first MBBS2112.6Attempts2112.7Weightage for Internal marks2212.8Compulsory Rotatory Internship Training22A1Appendix 1: (State Codes)23A2Appendix 2: User Manual Important Instructions for Applicants Filling MBBS-2019 Online Application Form24-38A3Appendix 3: For uploading Images39-44A3.1Instruction for Acceptable Photograph45-47A3.2Instruction for uploading Thumb Impression48A3.3Instruction for uploading Signature49A4Appendix 4:Procedure to be followed by candidates50A5Appendix 5:Famillarization with Online Examination51-65A6Appendix 6: Specified Disability66-67Performa for Other Backward Classes (OBC) Certificate68	11.0	Anti Ragging Measures	19
12.0 Admission to AlIMS, New Delhi 20 12.1 Admission procedure & date of joining 20 12.2 Fees & Other Payments 20 12.3 Semesters 21 12.4 Attendance 21 12.5 Examination in first MBBS 21 12.6 Attempts 21 12.7 Weightage for Internal marks 22 12.8 Compulsory Rotatory Internship Training 22 A1 Appendix 1: (State Codes) 23 A2 Appendix 2: User Manual Important Instructions for Applicants Filling MBBS-2019 Online Application Form 39-44 A3.1 Instruction for Acceptable Photograph 45-47 A3.2 Instruction for uploading Thumb Impression 48 A3.3 Instruction for uploading Signature 49 A4 Appendix 4: Procedure to be followed by candidates 50 A5 Appendix 6: Specified Disability 66-67 Performa for Other Backward Classes (OBC) Certificate 68	11.1	Supreme Court rules regarding Anti Ragging	19
12.1 Admission procedure & date of joining 20 12.2 Fees & Other Payments 20 12.3 Semesters 21 12.4 Attendance 21 12.5 Examination in first MBBS 21 12.6 Attempts 21 12.7 Weightage for Internal marks 22 12.8 Compulsory Rotatory Internship Training 22 A1 Appendix 1: (State Codes) 23 A2 Appendix 2: User Manual Important Instructions for Applicants Filling MBBS-2019 Online Application Form 39-44 A3.1 Instruction for Acceptable Photograph 45-47 A3.2 Instruction for uploading Thumb Impression 48 A3.3 Instruction for uploading Signature 49 A4 Appendix 4:Procedure to be followed by candidates 50 A5 Appendix 6: Specified Disability 66-67 Performa for Other Backward Classes (OBC) Certificate 68	11.2	Anti Ragging Registration	19
12.1 Admission procedure & date of joining 20 12.2 Fees & Other Payments 20 12.3 Semesters 21 12.4 Attendance 21 12.5 Examination in first MBBS 21 12.6 Attempts 21 12.7 Weightage for Internal marks 22 12.8 Compulsory Rotatory Internship Training 22 A1 Appendix 1: (State Codes) 23 A2 Appendix 2: User Manual Important Instructions for Applicants Filling MBBS-2019 Online Application Form 39-44 A3.1 Instruction for Acceptable Photograph 45-47 A3.2 Instruction for uploading Thumb Impression 48 A3.3 Instruction for uploading Signature 49 A4 Appendix 4:Procedure to be followed by candidates 50 A5 Appendix 6: Specified Disability 66-67 Performa for Other Backward Classes (OBC) Certificate 68	12.0	Admission to AIIMS, New Delhi	20
12.3 Semesters 21 12.4 Attendance 21 12.5 Examination in first MBBS 21 12.6 Attempts 21 12.7 Weightage for Internal marks 22 12.8 Compulsory Rotatory Internship Training 22 A1 Appendix 1: (State Codes) 23 A2 Appendix 2: User Manual Important Instructions for Applicants Filling MBBS-2019 Online Application Form 24-38 A3 Appendix 3: For uploading Images 39-44 A3.1 Instruction for Acceptable Photograph 45-47 A3.2 Instruction for uploading Thumb Impression 48 A3.3 Instruction for uploading Signature 49 A4 Appendix 4:Procedure to be followed by candidates 50 A5 Appendix 5:Famillarization with Online Examination 51-65 A6 Appendix 6: Specified Disability 66-67 Performa for Other Backward Classes (OBC) Certificate 68	12.1		20
12.3 Semesters 21 12.4 Attendance 21 12.5 Examination in first MBBS 21 12.6 Attempts 21 12.7 Weightage for Internal marks 22 12.8 Compulsory Rotatory Internship Training 22 A1 Appendix 1: (State Codes) 23 A2 Appendix 2: User Manual Important Instructions for Applicants Filling MBBS-2019 Online Application Form 24-38 A3 Appendix 3: For uploading Images 39-44 A3.1 Instruction for Acceptable Photograph 45-47 A3.2 Instruction for uploading Thumb Impression 48 A3.3 Instruction for uploading Signature 49 A4 Appendix 4:Procedure to be followed by candidates 50 A5 Appendix 5:Famillarization with Online Examination 51-65 A6 Appendix 6: Specified Disability 66-67 Performa for Other Backward Classes (OBC) Certificate 68	12.2	Fees & Other Payments	20
12.5 Examination in first MBBS 12.6 Attempts 12.7 Weightage for Internal marks 22 12.8 Compulsory Rotatory Internship Training 21 Appendix 1: (State Codes) 23 A2 Appendix 2: User Manual Important Instructions for Applicants Filling MBBS-2019 Online Application Form A3 Appendix 3: For uploading Images A3.1 Instruction for Acceptable Photograph A3.2 Instruction for uploading Thumb Impression A3.3 Instruction for uploading Signature A4 Appendix 4:Procedure to be followed by candidates A5 Appendix 5:Famillarization with Online Examination A6 Appendix 6: Specified Disability Performa for Other Backward Classes (OBC) Certificate 21 21 22 23 24 25 26 27 27 28 29 24 29 39 49 45 47 49 A9 A9 APPENDIX 6: Specified Disability 66 68	12.3		21
12.6Attempts2112.7Weightage for Internal marks2212.8Compulsory Rotatory Internship Training22A1Appendix 1: (State Codes)23A2Appendix 2: User Manual Important Instructions for Applicants Filling MBBS-2019 Online Application Form24-38A3Appendix 3: For uploading Images39-44A3.1Instruction for Acceptable Photograph45-47A3.2Instruction for uploading Thumb Impression48A3.3Instruction for uploading Signature49A4Appendix 4:Procedure to be followed by candidates50A5Appendix 5:Famillarization with Online Examination51-65A6Appendix 6: Specified Disability66-67Performa for Other Backward Classes (OBC) Certificate68	12.4	Attendance	21
12.7 Weightage for Internal marks 12.8 Compulsory Rotatory Internship Training 22 A1 Appendix 1: (State Codes) A2 Appendix 2: User Manual Important Instructions for Applicants Filling MBBS-2019 Online Application Form A3 Appendix 3: For uploading Images A3.1 Instruction for Acceptable Photograph A3.2 Instruction for uploading Thumb Impression A3.3 Instruction for uploading Signature A4 Appendix 4:Procedure to be followed by candidates A5 Appendix 5:Famillarization with Online Examination A6 Appendix 6: Specified Disability Performa for Other Backward Classes (OBC) Certificate 22 23 24 25 26 27 27 28 29 29 24-38 39-44 45-47 45-47 45-47 45-47 45-47 48 As.2 Instruction for uploading Signature 49 A4 Appendix 4:Procedure to be followed by candidates 50 A5 Appendix 5:Famillarization with Online Examination 51-65 A6 Appendix 6: Specified Disability 66-67	12.5	Examination in first MBBS	21
12.8 Compulsory Rotatory Internship Training A1 Appendix 1: (State Codes) A2 Appendix 2: User Manual Important Instructions for Applicants Filling MBBS-2019 Online Application Form A3 Appendix 3: For uploading Images A3.1 Instruction for Acceptable Photograph A3.2 Instruction for uploading Thumb Impression A3.3 Instruction for uploading Signature A4 Appendix 4: Procedure to be followed by candidates A5 Appendix 5: Famillarization with Online Examination A6 Appendix 6: Specified Disability Performa for Other Backward Classes (OBC) Certificate 22 23 24 25 26 27 27 24-38 24-38 39-44 45-47 45-47 45-47 49 49 49 49 49 49 49 49 49	12.6	Attempts	21
A1 Appendix 1: (State Codes) A2 Appendix 2: User Manual Important Instructions for Applicants Filling MBBS-2019 Online Application Form A3 Appendix 3: For uploading Images A3.1 Instruction for Acceptable Photograph A3.2 Instruction for uploading Thumb Impression A3.3 Instruction for uploading Signature A4 Appendix 4:Procedure to be followed by candidates A5 Appendix 5:Famillarization with Online Examination A6 Appendix 6: Specified Disability Performa for Other Backward Classes (OBC) Certificate 23 24-38 24-38 39-44 45-47 45-47 48 49 A9 A9 A9 A9 A9 APPENDIX 5:Famillarization with Online Examination 51-65 A6 Appendix 6: Specified Disability 66-67	12.7	Weightage for Internal marks	22
A2 Appendix 2: User Manual Important Instructions for Applicants Filling MBBS-2019 Online Application Form A3 Appendix 3: For uploading Images A3.1 Instruction for Acceptable Photograph A3.2 Instruction for uploading Thumb Impression A3.3 Instruction for uploading Signature A4 Appendix 4:Procedure to be followed by candidates A5 Appendix 5:Famillarization with Online Examination A6 Appendix 6: Specified Disability Performa for Other Backward Classes (OBC) Certificate 24-38 24-38 24-38 24-38 39-44 45-47 45-47 45-47 48 Appendix 5:Famillarization Signature 49 A6 Appendix 6: Specified Disability 66-67	12.8	Compulsory Rotatory Internship Training	22
line Application Form A3 Appendix 3: For uploading Images 39-44 A3.1 Instruction for Acceptable Photograph 45-47 A3.2 Instruction for uploading Thumb Impression 48 A3.3 Instruction for uploading Signature 49 A4 Appendix 4:Procedure to be followed by candidates 50 A5 Appendix 5:Famillarization with Online Examination 51-65 A6 Appendix 6: Specified Disability 66-67 Performa for Other Backward Classes (OBC) Certificate 68	A1	Appendix 1: (State Codes)	23
A3 Appendix 3: For uploading Images A3.1 Instruction for Acceptable Photograph A3.2 Instruction for uploading Thumb Impression A3.3 Instruction for uploading Signature A4 Appendix 4:Procedure to be followed by candidates A5 Appendix 5:Famillarization with Online Examination A6 Appendix 6: Specified Disability B66-67 Performa for Other Backward Classes (OBC) Certificate 39-44 45-47 48 49 49 66-67	A2	Appendix 2: User Manual Important Instructions for Applicants Filling MBBS-2019 On-	24-38
A3.1 Instruction for Acceptable Photograph A3.2 Instruction for uploading Thumb Impression A3.3 Instruction for uploading Signature A4 Appendix 4:Procedure to be followed by candidates A5 Appendix 5:Famillarization with Online Examination A6 Appendix 6: Specified Disability Performa for Other Backward Classes (OBC) Certificate 45-47 48 49 49 66-67		line Application Form	
A3.2 Instruction for uploading Thumb Impression A3.3 Instruction for uploading Signature A4 Appendix 4:Procedure to be followed by candidates A5 Appendix 5:Famillarization with Online Examination A6 Appendix 6: Specified Disability Berforma for Other Backward Classes (OBC) Certificate 48 49 49 66-67	А3	Appendix 3: For uploading Images	39-44
A3.3 Instruction for uploading Signature A4 Appendix 4:Procedure to be followed by candidates A5 Appendix 5:Famillarization with Online Examination A6 Appendix 6: Specified Disability B66-67 Performa for Other Backward Classes (OBC) Certificate 68	A3.1	Instruction for Acceptable Photograph	45-47
A4 Appendix 4:Procedure to be followed by candidates 50 A5 Appendix 5:Famillarization with Online Examination 51-65 A6 Appendix 6: Specified Disability 66-67 Performa for Other Backward Classes (OBC) Certificate 68	A3.2	Instruction for uploading Thumb Impression	48
A5 Appendix 5:Famillarization with Online Examination 51-65 A6 Appendix 6: Specified Disability 66-67 Performa for Other Backward Classes (OBC) Certificate 68	A3.3	Instruction for uploading Signature	49
A5 Appendix 5:Famillarization with Online Examination 51-65 A6 Appendix 6: Specified Disability 66-67 Performa for Other Backward Classes (OBC) Certificate 68			50
A6 Appendix 6: Specified Disability 66-67 Performa for Other Backward Classes (OBC) Certificate 68	A5		51-65
· · ·	A6		66-67
		Performa for Other Backward Classes (OBC) Certificate	68
		From of SC/ST Certificate	69

1.1 AIIMS, New Delhi

All India Institute of Medical Sciences was established by an Act of Parliament of 1956 as an autonomous institution of national importance and its objectives and functions were defined. By virtue of this Act, the Institute awards its own medical degrees, diplomas and other academic distinctions. The degrees and diplomas awarded by the Institute under the All India Institute of Medical Sciences Act are recognized medical qualifications for the purpose of the Indian Medical Council Act and notwithstanding anything contained in the Medical Council Act, are deemed to be included in the first schedule of that Act, entitling the holders to the same privileges as those attached to the equivalent awards from other universities of India.

The Institute (AIIMS, New Delhi) is a residential University in which the faculty members, staff and the students live on campus. There are 8 hostels for undergraduate students (6 for boys and 2 for girls) with a capacity to accommodate 562 students.

1.2 Fourteen other AIIMS

Under the Pradhan Mantri Swasthya Suraksha Yojana [PMSSY] Forteen All India Institute of Medical Sciences have already been established similar to AIIMS, New Delhi. The six AIIMS viz. Bhopal, Bhubaneswar, Jodhpur, Patna, Raipur, Rishikesh have been continuing with intake of 100 students. However, as per letter No. A.11013/1/2016-SSH, GOI, Ministry of Health & Family Welfare (PMSSY-IV Section) dated 9th November, 2018 it has been decided to increase the MBBS seats provisionally from 50 to 100 in the AIIMS Mangalagiri and AIIMS Nagpur and intake of 50 MBBS seats in six new AIIMS viz. Raebareli, Kalyani, Gorakhpur, Bhatinda, Deogarh & Telangana from the Academic Yea 2019-20. As per the directives of the Ministry selection for admission will be done through the same Entrance Examination by which candidates are selected for AIIMS, New Delhi. The admission will be done on the basis of merit-cum-choice of the candidates.

2.0

AIMS & OBJECTIVES

2.1 AIIMS, New Delhi

The prime focus of the Institute (AIIMS) is to develop patterns of teaching in undergraduate and postgraduate medical education in all the branches so as to demonstrate a high standard of medical education to all medical colleges and allied institutions in India. The other important objectives of the Institute is to bring together in one place educational facilities of the highest order for the training of personnel in all the important branches of health activities and to attain self-sufficiency in postgraduate medical education. The educational principles and practices being adopted are those which are the best suited to the needs of the country. Adaptation of education to meet the problems of community health is a major preoccupation. To this effect the AIIMS New, Delhi has been trying to initiate a model educational programme in the Ballabgarh Community Development Block in collaboration with the Haryana Government. The Institute has also been able to initiate model educational programme in Community Medicine at the urban field practice area in Malviya Nagar, New Delhi. Emphasis is laid on the active learning process and on the cultivation of scholarly habits and scientific methods. The first batch of undergraduate medical students was admitted to the AIIMS, Delhi in the year 1956. Earlier, the Institute had been admitting 50 students every year. In the 2008 session, the intake was increased to 77 and from 2017 the intake was 107 for the M.B.B.S. Course. The number of students admitted is kept relatively low to ensure an adequate teacher student ratio. The undergraduate curriculum is constantly reviewed at the Faculty and Staff Council levels and the required changes in the curriculum are brought about in order to evolve a pattern which is the most suitable for the Indian needs and conditions.

Undergraduate medical students get sufficient impetus for higher studies as the Institute provides facilities for postgraduate degrees in almost all the branches of medical sciences. At present, the AIIMS, Delhi is awarding post-graduate degrees in about 55 different specialties /super specialties.

2.2 Fourteen other AIIMS

AIIMS & objectives of the Fourteen other AIIMS are also of similar nature as mentioned above for AIIMS, New Delhi. In the fourteen AIIMS the admission will be for 100 seats in AIIMS New Delhi, Bhopal, Bhubaneswar, Jodhpur, Patna, Raipur, Rishikesh, Mangalagiri, Nagpur and 50 students each in AIIMS Bathinda, Gorakhpur, Kalyani Rae Bareli, Deogarh & Telangana The number and distribution of seats may vary depending upon the periodic directives / directions from Competent Authorities.

3.0

DURATION OF COURSE

The Course of studies leading to the award of degree of Bachelor of Medicine and Bachelor of Surgery (M.B.B.S.) of the All India Institute of Medical Sciences shall last for a minimum of **five** and a half academic years including one year's compulsory internship.

4.0

NUMBER OF SEATS & RESERVATION

A. AIIMS, New Delhi:

The **100** (Hundred) seats for Indian Nationals and **7** (Seven) seats for (Foreign Nationals) are available for admission to MBBS course. Out of these, **15** (fifteen) seats are reserved for the Scheduled Castes, **8** (eight) seats are reserved for the Scheduled Tribes, **27** (twenty Seven) seats are reserved for Other Backward Classes and **50** (fifty) seats for General Category for Indian Nationals. A 5% reservation for Person with Benchmark Disability (PWBD) as per provision of Rights of Persons with Disabilities Act, 2016 shall be provided on horizontal basis, amongst the seats available subject to evaluation by the Medical Board of the Institute.

B. Fourteen other AIIMS:

In the eight AIIMS (viz: Bhopal, Bhubaneswar, Jodhpur, Patna, Raipur,Rishikesh, Mangalagiri and Nagpur) with intake of 100 students each and 50 students each in six new AIIMS Bathinda, Gorakhpur, Kalyani, Rae Bareli, Deogarh & Telangana with reservation policy followed by 7.5% ST, 15% SC and 27% OBC, for Indian Nationals. A 5% reservation for Person with Benchmark Disability (PWBD) as per provision of Rights of Persons with Disabilities Act, 2016 shall be provided on horizontal basis, in the seats available. Subjected to Medical fitness by Medical board of the Institute.

SI No.	Location of A	IIMS	UR	ОВС	sc	ST	PWBD	Foreign*	Total	
1	New Delhi		51	27	15	07	5%	07*	107	In accordance with
2	Bhopal		51	27	15	07	5%		100	the Rights of PWD
3	Bhubaneswar		51	27	15	07	5%		100	Act 2016, 5% PWBD
4	Guntur		51	27	15	07	5%		100	Reservation on
5	Jodhpur		51	27	15	07	5%		100	Horizontal &
6	Nagpur		51	27	15	07	5%		100	category basis will
7	Patna		51	27	15	07	5%		100	be followed subject
8	Raipur		51	27	15	07	5%		100	to evaluation by
9	Rishikesh		51	27	15	07	5%		100	Medical Board of
10	Bathinda		24	14	08	04	3%		50	Institute to
11	Deogarh		24	14	08	04	3%		50	determine eligibility
12	Gorakhpur		24	14	08	04	3%		50	
13	Kalyani		26	13	07	04	2%		50	
14	Rae Bareli		26	13	07	04	2%		50	
15	Telangana		26	13	07	04	2%		50	
	1	OTAL	609	324	180	87	%	07	1207	

^{*} The number of seats for Foreign Nationals are pending notification by the Government of India

AIIMS WISE RESERVATION FOR PWBD* FOR MBBS COURSE JULY 2019 SESSION (40 SEATS = 5% of 800)							
AIIMS	TOTAL SEATS	UR (50/100, 25/50)	OBC (27/100, 13/50)	SC(15/100,8/50)	ST(8/100,4/50)	TOTAL (PWBD SEATS)	
NEW DELHI	5	1	2	1	1	5	
BHOPAL	5	1	2	1	1	5	
BHUBANESHWAR	5	1	2	1	1	5	
GUNTUR	5	3	1	1	0	5	
JODHPUR	5	2	1	1	1	5	
NAGPUR	5	2	1	1	1	5	
PATNA	5	3	1	1	0	5	
RAIPUR	5	3	1	1	0	5	
RISHIKESH	5	3	1	1	0	5	
Bathinda	2.5	2	1	0	0	3	
Deogarh	2.5	2	1	0	0	3	
Gorakhpur	2.5	2	1	0	0	3	
Kalyani	2.5	1	1	0	0	2	
Rai Bareli	2.5	1	1	0	0	2	
Telangana	2.5	1	1	0	0	2	
TOTAL	60	28	18	9	5	60	

*PWBD: Person with Benchmark Disability

Seat inter-convertibility (Applicable in the Open Round of Seat Allocation / Counselling):

If the requisite number of eligible/ qualified candidates is not available for the seats reserved for the Scheduled Castes, the same will be filled out of the candidates belonging to the Scheduled Tribes and vice versa. In case candidates do not qualify from the SC/ST categories, vacant seats will be filled by candidates from the General/ Unreserved Category. Similarly, in case OBC seats remain vacant if the requisite number of eligible OBC candidates are not available, then these seats shall be made available to the General / Unreserved category.

4.1 CRITERIA FOR OTHER BACKWARD CLASSES (NON-CREAMY LAYER) [OBC] (Common to AIIMS, New Delhi & Fourteen other AIIMS):

Reservation for OBC (Non-Creamy Layer) shall be according to the rules of the Government of India. Applicants are required to ensure that he/she does **not** belong to the persons/sections (Creamy Layer) mentioned in Column 3 of the Schedule to the Government of India, Department of Personnel & Training O.M. No. 36012/22/93-Estt. (SCT) dated 08/09/93 which is modified vide OM No. 36033/3/2004 Estt. (Res.) dated 09/03/2004 or the latest notification of the Government of India (i.e. Central list). A format is provided at the end of the Prospectus. Certificate to be produced during counseling should **NOT** be older than **ONE Year on date of First Counseling**.

4.2 CRITERIA FOR SCHEDULED CASTE / SCHEDULED TRIBE (SC /ST)

(Common to AIIMS, New Delhi & Fourteen other AIIMS):

Reservation for SC/ST candidates will be according to the rules of Government of India. Applicants will be required to produce the necessary certificate in the format provided. During counseling the certificate as prescribed in M.H.A., O.M., No. 42/21/49-N.G.S. dated the 28.1.1952, as revised in Dept. of Per-& A.R. letter No. 36012/6/76-Est. (S.CT), dated the 29.10.1977, to be produced by candidate belonging to a Scheduled Caste or a Scheduled Tribe in support of his/her claim.

4.3 CRITERIA FOR PERSONS WITH BENCHMARK DISABILITY (PWBD) (Common to AIIMS, New Delhi & Fourteen other AIIMS):

In accordance with the provisions of the Rights of Persons with Disabilities Act, 2016, 5% seats of the annual sanctioned intake capacity shall be filled up by candidates with benchmark disabilities, based on the merit list of AIIMS MBBS Entrance Examination 2019. For this purpose the Specified Disability contained in the Schedule to the Rights of Persons with Disabilities Act, 2016 is annexed in APPENDIX-6. The candidate must possess a valid document certifying his/her physical disability. The disability certificate should be certified by a duly constituted and authorized Medical Board of the State or Central Govt. Hospitals/Institutions. All PWBD candidates shall be evaluated by a Medical Board of the Institute to determine eligibility.

A. INDIAN NATIONALS

01	AGE	 Should have attained or will attain the age of 17 (seventeen) years as on the 31st of December of the year of admission (2019) Candidates born on or after 2nd January, 2003 are NOT eligible to apply.
02	ESSENTIAL ACADEMIC QUALIFICATION	 Candidate Should have passed the 12thClass under the 10+2 Scheme/ Senior School Certificate Examination (CBSE) or Intermediate Science (I.Sc.) or an equivalent Examination of a recognized University/ Board of any Indian State with ENGLISH, PHYSICS, CHEMISTRY and BIOLOGY as subject. The candidates who have passed 10+2 level with Biology as an additional subject will also be eligible for MBBS Entrance Examination (as per Hon'ble High Court Order No.2341/-W/DHC/WRITS/D-1/2019 dated 24/09/2019 in the Writ Petition (C) No. 6773/2019) Candidates who have appeared or are appearing at the qualifying Examination with English, Physics, Chemistry and Biology as main subject and expect to pass the Examination with required percentage of marks (as indicated in SI No. 03 below) are also eligible to apply and appear in the Competitive Entrance Examination. However, their candidature will be considered only if they provide documentary evidence of having passed the qualifying Examination with the required subjects and percentage of marks. If the institute has to consider an examination of an Indian university or of a foreign/university to be equivalent to the 12th class under 10+2 scheme/intermediate science examination, the candidates shall have to produce a certificate from the concerned Indian university/Association of Indian Universities to the effect that the examination passed by him/her is considered to be equivalent to the 12th class under 10+2 scheme/intermediate science examination.
03	MINIMUM MARKS	 The minimum aggregate of the marks in ENGLISH, PHYSICS, CHEMISTRY and BIOLOGY obtained in the qualifying examination (as in the essential qualification at SI. No. 2 of this table) required for appearing in this examination are: General and OBC candidates: 60% SC/ST candidates: 50% & PWBD candidates: 45% Those with CGPA grades only will have to apply the conversion factor in the application form. The conversion factor should be as approved by their respective examination board.

B. OVERSEAS CITIZEN OF INDIA (OCI) & NON-RESIDENT INDIANS (NRI) (Common to AIIMS, New Delhi & Fourteen other AIIMS):

Overseas Citizen of India (OCI) registered under Section 7A of Citizenship Act 1955 & Non-Resident Indians (NRI) are also eligible to appear in this test and all terms and conditions applicable for Indian Nationals given in this Prospectus will be applicable to them. The candidate will submit proof of Registration as OCI under Section 7A of Citizenship Act 1955 / NRI to be eligible to appear for this test.

C. FOREIGN NATIONALS (Applicable to AIIMS, New Delhi only):

Foreign candidates nominated by the Government of India are required to have obtained a minimum of 50% marks in aggregate in the subjects of ENGLISH, PHYSICS, CHEMISTRY and BIOLOGY in their Intermediate Science or an equivalent examination to be eligible for admission to the M.B.B.S. Course. Foreign Nationals are required to contact the Indian Mission/Post abroad in their country and the Ministry of External Affairs, Government of India, New Delhi for nomination.

Foreign candidates nominated by the Government of India are NOT required to appear at the Competitive Entrance Examination.



A. Indian Nationals (Common to AIIMS, New Delhi & Fourteen other AIIMS):

A candidate seeking admission to the Entrance Examination is required to fill up Registration Form. The Registration will now be done in three Stages: Basic Registration , Generation of Code (for Final Registration) and Final Registration. Before Generation of Code prospectus will be uploaded on www.aiimsexams.org. Final Registration Form available Online with the Prospectus on www.aiimsexams.org. The Candidate should fill in the Final Registration with Payment & Choice of Examination City. **Please See User Manual for details of how to fill online registration form.**

ONLINE REGISTRATION & SUBMISSION OF APPLICATION FORM

After competing the Basic Registration and Generation of Code fill some details in Final Registration for deposit the prescribed fee through Debit/Credit cards/Net Banking and choice of Exam city. It will be the responsibility of the candidates to ensure that correct address, mobile number and E-mail address in the Application Form is filled. Incomplete Application/Registration Slip will be rejected and no communication in this regard will be entertained. The Institute will not be responsible for any loss due to mobile number, E-mail address given by the applicant in the application form. **No candidates should register more than one application.**

All applicants are required to ensure that Photo/Thumb/Signature are uploaded according to the size and format given in the Prospectus. Failure to do so may result in rejection of applications.

Duplicate applications from any applicant will result in cancellation of all such applications. No intimation regarding such summary rejections will be provided.

PROCESS FOR CHECKING OF STATUS OF PHOTO/THUMB/SIGNATURE STATUS OF REGISTRATION SLIPS RECEIVED: Acknowledgement with regard to successful Online submission of Basic Registration / Application will be forwarded to registered email ID of the applicants. Submission of application does NOT mean Acceptance of Application. All applications are subject to verification of uploaded images. Candidates are required to check the status of their Application including images in their MyPage after login to the website www.aiimsexams.org from time to time to complete deficiencies as indicated on the dashboard of MyPage. The final status of basic registration will be uploaded on 29nd January 2019. Candidates should not wait for e-mail or SMS reminders in this regard. The Admit Card for eligible and accepted applications shall be uploaded on 15th May, 2019. If the status of Admit Card is not available on website, he/she should immediately contact to the Asstt. Controller Examinations, AIIMS, New Delhi-110 608 along with full particulars of the Basic Registration and Final Registration of application form by sending an email on aiims.mbbsexam2019@gmail.com

Please refer to the IMPORTANT DATES AT A GLANCE page at the beginning of the Prospectus for tentative dates.

B. Foreign Nationals (Applicable to AIIMS, New Delhi only):

Foreign nationals are not required to fill up the Online Registration form of the All India Institute of Medical Sciences. Foreign nationals who wish to apply for admission to MBBS Course against any seat that are subject to announcement / notification by the Govt. of India for the year 2019 should contact the Indian Mission/Post abroad in their Country.

The All India Institute of Medical Sciences, New Delhi and the Ministry of Health and Family Welfare, Government of India will neither entertain requests for supply of application forms for admission nor receive applications directly for nominations of foreign candidates.

Candidates are therefore requested not to contact AIIMS, New Delhi in this regard.

In the new process of Registration (PAAR) vide Notice No.81/2018 dated 09.11.2018 all applicants are required to Register themselves for Basic Registration, Generation of Code (for Final Registration) and Final Registration (payment of Fee & city choice). After completing all abovementioned processes, the candidates will be eligible to appear in the AIIMS MBBS-2019 online(CBT) mode Entrance Examination scheduled on 25th & 26th May, 2019 (two shift per day). The details of processes are as follows:

- (1) Basic Registration [Starting date 30.11.2018 & Closing date 14.01.2019(05:00 P.M.)]: Only those prospective candidates whose Basic Registration is completed and accepted within the stipulated time will be eligible to complete the further stage of Registration i.e. Generation of Code (for Final Registration).
- (2) Generation of Code (for Final Registration) [Starting date 29.01.2019 & Closing date 17.02.2019 (05:00 P.M.)]: The accepted candidates of Basic Registration will only be eligible to generate Generation of Code (for Final Registration)
- (3) Final Registration [Starting date 21.02.2019 & Closing date 12.03.2019(05:00 P.M.)]: Only those candidates whose Basic Registration is accepted and have generated the Generation of Code (for Final Registration) will be eligible to complete the processes of Final Registration. In this process the candidate will submit the fee through online processes and after submitting the fees he/she will be able to choose the city choice of the examination centre.
- After completing the above mentioned all three processes of Registration i.e. (1) Basic Registration, (2) Generation of Code and (3) Final Registration (for Fee & city choice) the candidate will be eligible to release the Admit Card for AIIMS MBBS-2019 online (CBT) entrance examination scheduled on 25th & 26th May, 2019 (up to two shifts per days).

Please Complete Basic Registration before 14th January-2019 (up to 05:00 P.M.).If the Basic Registration is not completed or is not accepted, prospective candidates will not be permitted for Final Registration and will not be eligible for AIIMS MBBS-2019 online(CBT) Mode Entrance Examination.

ADMIT CARDS

- (a) A downloadable Admit Card will be hosted for all the eligible candidates **on website www.aiimsexams.org tentatively** on **15**th **May, 2019**. All the candidates must take a printout of the same. The admit card will not be sent by post.
- (b) No candidate will be allowed to enter the examination center unless he/she possess a Admit Card valid for that date and shift. All requirements mentioned in the Admit Card including production of the ORIGINAL PHOTO ID entered in the Online Application must be complied with for entry into the examination center. The admit card must bear the details of printout such as IP address etc.
- (c) Candidates are advised to preserve a copy of the Admit Card till allotment of seat in College/Institute.
- (d) Admit Cards cannot be downloaded from the website after the conduction of examination (i.e. from 27th May 2019)

COMPETETIVE ENTRANCE EXAMINATION

The competitive Entrance Examination for admission to the MBBS Course of 2019 for AIIMS New Delhi and other Fourteen AIIMS is being conducted through a Computer Based Test (CBT) [Online mode of examination].

- The examination centres are **tentatively** proposed in **145 cities all over India.**
- The duration of the examination shall be 3½ hours (three hours and thirty minutes).
- The examination shall be held on Saturday 25th May, 2019 & Sunday, 26th May, 2019.
- The Online (CBT) Entrance Examination will be conducted each day in two shifts tentatively:

Morning Shift / First shift: 09:00 AM to 12:30 PM Afternoon Shift / Second shift: 03:00 PM to 06:30 PM

- The number of shifts and dates may vary depending on the number of applicants / logistics etc.
- While candidates are given an opportunity to select the city for appearing in the examination during registration and application, the following shall be allotted by AIIMS:
 - Examination centre in a particular city
 - Examination date: Saturday the 25th May, 2019 OR Sunday the 26th May, 2019
 - Examination Shift on the particular date: Morning (First) shift (9:00 AM to 12:30 PM) OR Evening (Second) shift (3:00 PM to 6:30 PM)
- The venue, time and shift of the examination will be communicated to the candidates in the Admit Card. No candidate will be permitted to change the day /shift other then that allotted to him /her.
- Candidates are therefore required to be prepared and make adequate arrangements to appear in the examination in either shift on either of the two days as mentioned.
- No candidate will be permitted to appear in the examination unless he/she holds a valid "Admit Card" issued by the Institute and a proof of their identification.

8.1 **TYPE OF PAPER**

The Competitive Entrance Examination will have one paper consisting of 200 Objective Type (Multiple Choice and Reason-Assertion type) questions from Physics, Chemistry, Biology and General Knowledge/Aptitude. distribution of questions are as follows:

Subject	Number of Questions
Physics	60
Chemistry	60
Biology (Botany & Zoology)	60
General Knowledge	10
Aptitude & Logical Thinking	10

8.2 STANDARD OF EXAMINATION

The general standard of the Competitive Entrance Examination will be that of 12th class under the 10+2 Scheme/Intermediate Science. No syllabus has been prescribed by the Institute for the examination.

8.3 **LANGUAGE OF QUESTION PAPER**

Automated Question paper will be provided either in English or in Hindi according to the choice of candidates. Applicants must choose / indicate in the application form whether he/she prefers to have the question paper in English or Hindi. This choice cannot be changed later at any stage.

8.4 **EXAMINATION CENTRES**

- Appendix I shows the list of cities where examination will be conducted in Online Computer Based Test (CBT) a) mode only.
- b) Applicants should indicate his/her choice of city of Examination at the time filling the application form. The city chosen is subject to confirmation of payment of the examination fee.
- The city of examination shall be allotted on count down basis subject to availability of nodes in respective city. c)
- The centre of examination once chosen and allotted will not be changed and any request in this regard will not be entertained. Applicants should therefore select the choice of city with utmost care.
- Applicants are advised to register themselves, make payment submit other information and submit their application form at the earliest without waiting for the last date, to avoid not getting the choice of city.

It may be noted that although AIIMS will make all efforts to ensure that the candidate is allotted a centre in the cities chosen by the applicant, due to circumstances such as lack of sufficient number of candidates, logistic, administrative and other reasons, an Examination Centre in another city may be allotted finally. Applicants are therefore required to be prepared to appear for the examination in the Examination Centre allotted to them.

The decision of AIIMS regarding allotment of centres, day & shift shall be final. No further correspondence or request shall be entertained in such cases. A tentative list of cities where the Examination Centres are located are provided in the accompanying table. In addition, candidates are not permitted to change the Centre/day /shift allotted to them.

State	City	Code	State	
Andaman & Nicobar	Port Blair	S1-AN01	Delhi	
	Dibrugarh	E1-AS01		
	Guwahati	E1-AS02		
Assam	Jorhat	E1-AS03		
	Silchar	E1-AS04	Haryana	
	Tejpur	E1-AS05	,	
Arunachal Pradesh	Itanagar	E1-AR01		
Manipur	Imphal	E1-MN01		
Meghalaya	Shillong	E1-ML01		
Mizoram	Aizawl	E1-MZ01		
Nagaland	Kohima	E1-NL01	Himachal Prade	
Tripura	Agartala	E2-TR01	- Innadian France	
	Arrah	E1-BR01		
	Bhagalpur	E1-BR02	Chandigarh	
Bihar	Darbhanga	E1-BR03	Chanaigann	
	Muzaffarpur	E1-BR04	Punjab	
	Patna	E1-BR05		
	Purnea	E1-BR06		
	Bokaro Steel City	E1-JH01	Fullyab	
	Dhanbad	E1-JH02		
Jharkhand	Hazaribagh	E1-JH03		
	Jamshedpur	E1-JH04		
	Ranchi	E1-JH05		
	Balasore	E1-OD01		
	Berhampur (Ganjam)	E1-OD02		
	Bhubaneswar	E2-OD03		
Odisha	Cuttack	E2-OD04	Rajasthan	
	Dhenkanal	E2-OD05		
	Rourkela	E2-OD06		
	Sambalpur	E2-OD07		
	Asansol	E2-WB01		
	Hooghly	E2-WB02		
West Bengal	Kalyani	E2-WB03		
	Kolkata	E2-WB04	Uttarakhand	
	Siliguri	E2-WB05		

State	City	Code
Delhi	Delhi	N1-DL001
	Ambala	N1-HR01
	Faridabad	N1-HR02
	Gurugram	N1-HR03
Haryana	Hisar	N1-HR04
	Karnal	N1-HR05
	Kurukshetra	N1-HR06
	Panipat	N1-HR07
	Bilaspur	N1-HP01
Himachal Pradesh	Hamirpur	N1-HP02
	Shimla	N1-HP03
	Solan	N1-HP04
Chandigarh	Chandigarh	N1-CH01
	Amritsar	N1-PB01
	Bhatinda	N1-PB02
Punjab	Jalandhar	N1-PB03
	Ludhiana	N1-PB04
	Mohali	N1-PB05
	Patiala	N1-PB06
	Ajmer	N1-RJ01
	Alwar	N1-RJ02
	Bikaner	N1-RJ03
	Jaipur	N1-RJ04
Rajasthan	Jodhpur	N1-RJ05
	Kota	N1-RJ06
	Sikar	N1-RJ07
	Sriganganagar	N1-RJ08
	Udaipur	N1-RJ09
	Dehradun	N2-UK01
Uttarakhand	Haldwani	N2-UK02
	Roorkee	N2-UK03

State	City	Code	State	City	Code
	Agra	N2-UP01		Alappuzha	S2-KL01
	Aligarh	N2-UP02		Ernakulam	S2-KL02
	Aligarh			Idukki	S2-KL03
	Allahabad	N2-UP03		Kannur	S2-KL04
	Bareilly	N2-UP04		Kasaragod	S2-KL05
	Ghaziabad	N2-UP05	Kerala	Kollam	S2-KL06
Uttar Pradesh	Gorakhpur	N2-UP06		Kottayam	S2-KL07
				Kozhikode	S2-KL08
	Greater Noida	N2-UP07		Malapuram	S2-KL09
	Jhansi	N2-UP08		Palakkad	S2-KL10
	Kanpur	N2-UP09		Thiruvananthapuram	S2-KL11
	Lucknow	N2-UP10		Thrissur	S2-KL12
	Meerut	N2-UP11	Puducherry	Puducherry	S2-PY01
		_		Chennai	S2-TN01
	Moradabad	N2-UP12		Coimbatore	S2-TN02
	Muzaffarnagar	N2-UP13	Tamailmada	Madurai	S2-TN03
	Noida	N2-UP14	Tamilnadu	Nagarcoil	S2-TN04
	Varanasi	N2-UP15		Salem	S2-TN05
	lammu	N2-JK01		Tiruchirappalli	S2-TN06
	Jammu			Tirunelveli	S2-TN07
Jammu & Kashmir	Samba	N2-JK02	Gujarat	Ahmedabad	W1-GJ01
	Srinagar	N2-JK03		Anand Gandhinagar	W1-GJ02 W1-GJ03
	Chirala	S1-AP01		Mehsana	W1-GJ03 W1-GJ04
	Guntur	S1-AP02		Rajkot	W1-GJ04 W1-GJ05
	Kurnool	S1-AP03		Surat	W1-GJ06
				Varodara	W1-GJ07
	Kakinada	S1-AP04		Amravati	W1-MH01
Andhra Pradesh	Nellore	S1-AP05		Aurangabad	W1-MH02
7	Rajahmundry	S1-AP06		Jalgaon	W1-MH03
	Tirupati	S1-AP07		Kolhapur	W1-MH04
	Vijayawada	S1-AP08	Maharashtra	Mumbai/Navi Mumbai	W1-MH05
	Visakhapatnam	S1-AP09		Nagpur	W1-MH06
				Nanded	W1-MH07
	Vizianagaram	S1-AP10		Nasik	W1-MH08
	Bengaluru	S1-KA01		Pune	W1-MH09
	Belgaum	S1-KA02		Bhilai Nagar	W2-CG01
	Gulbarga (Kalaburagi)	S1-KA03	Chhattisgarh	Bilaspur	W2-CG02
Karnataka	Hubli	S1-KA04		Raipur	W2-CG03
Karriataka				Bhopal	W2-MP01
	Mangalore	S1-KA05		Gwalior	W2-MP02
	Mysore	S1-KA06	Madhya Pradesh	Indore	W2-MP03
	Udupi	S1-KA07	iviauliya Frauesii	Jabalpur	W2-MP04
	Hyderabad	S1-TS01		Sagar	W2-MP05
Telangana	Karimnagar	S1-TS02		Satna	W2-MP06
. Sidingalia			Goa	Ujjain	W2-MP07
	Warangal	S1-TS03	Jua	Goa	W2-GA01

8.5 GENERAL INSTRUCTIONS REGARDING APPEARING IN THE EXAMINATION

- Downloadable Admit Cards of all candidates eligible to appear in the examination will be hosted on website www.aiimsexams.org as per the schedule mentioned under 'IMPORTANT DATES AT A GLANCE'. Candidates are advised to download their Admit Card from above website. It may please be noted that the Admit Cards will not be sent By Post.
- 2. The Reporting Time for 1st shift is 07:00 AM and for 2nd shift is 01:00 PM.
- 3. No candidate will be allowed entry in the examination centre after 8:45 AM in 1st shift and 2:45 PM in 2nd shift.
- 4. CANDIDATES ARE ADVISED TO REACH THE EAXMINATION CENTRE IN TIME AND NOT WAIT TILL THE LAST MINUTE. THERE ARE SEVERAL MANDATORY PRE-EXAMINATION ACTIVITIES SUCH AS BIOMETRIC CAPTURE, PHOTO CAPTURE ETC. TO AVOID ANY DELAY IN COMMENSEMENT OF EXAMINATION, CANDIDATES ARE REQUIRED IN THEIR OWN INTEREST TO ENSURE THAT THEY ENTER THE EXAMINATION CENTRE AT LEAST 30 MINUTES BEFORE THE SCHEDULED START OF THE EXAMINATION.
- 5. No candidate will be allowed to leave the examination hall before the end of 3½ hours.
- 6. No candidate will be allowed to enter the Examination Hall without a valid **Admit Card (Original print out)**, **ID proof** and **one photograph**. *The ID proof should be the same as the one mentioned in the Application*.
- 7. Candidates should NOT bring pen/pencil to the Examination Hall. Pen & Rough Sheet etc will be provided by AIIMS at the examination centre. The rough work will only be done on the rough sheet & back side of Admit Card.
- 8. Candidates should not bring any kind of wrist watches, cell phone, pager, calculator or any electronic gadget, bluetooth devices etc. in the examination hall. These are strictly prohibited. ANY ELECTRONIC ITEM FOUND WITH THE CANDIDATE DURING EXAMINATION, EVEN IF SWITCHED OFF, WILL BE CONSIDERED AS AN ATTEMPT TO USE UNFAIR MEANS AND APPRORIATE ACTION WILL BE TAKEN.
- 9. In addition to above, any type of Ornament, head gear, hair bands, hair clips, belt, bags, credit cards, debit cards, books are strictly prohibited at Examination Centre. Hence, candidates are advised not to carry these items with them at examination centre. AIIMS will not be held responsibility for safe keeping of these articles as arrangements for safe keeping of these items are not available at the centre.
- 10. No candidate should carry any text material, printed or written, bits of papers or any other material except a copy of Admit Card inside the examination hall.
- 11. If a candidate is found to be copying/conversing with other candidates he/she will be disqualified from taking that examination and the next one or two such examinations according to the nature of offence.
- 12. Candidates must not obtain or give or attempt to obtain or give irregular assistance of any kind during the examination. This will entail expulsion and cancellation of candidature for the examination.
- 13. Any attempt to note down questions during the examination will be viewed very seriously, and invite criminal proceedings.
- 14. Candidates must leave examination hall only after handing over copy of Admit Card & Rough Sheet to the Invigilator.
- 15. Change, if any, in the address, mobile Number, E-mail ID during the registration will only be done on website by login their credentials on MyPage. However, after closing the registration a request mail through registered mail to be sent on aiims.mbbsexam2019@gmail.com to the Asstt. Controller (Examinations), AIIMS, New Delhi.
- 16. Any dispute with regard to any matter referred to herein will be subject to the jurisdiction of Delhi Courts alone.

IMPORTANT

- Download the Admit Card from www.aiimsexams.org.
- Familiarize yourself with directions to reach the centre in advance.
- · Reach the Examination Centre well in time.
- Enter the Examination Centre early and DO NOT wait till the last minute.
- You are allowed to carry only a copy of Admit Card, One Photograph and Identity Proof (Aadhar Card/Voter ID/Passport/12th Class Board Admit Card with photograph) only.
- · Do not copy anything including questions, in the Admit Card during examination.

8.6 SCHEME OF MARKING

- Each correct response will get a score of 1 mark.
- Each incorrect response will get a score of ½ (minus-one-third).
- No credit will be given for the questions not answered or marked for review (Please see Annexure-5 on Online Examination)

	×		
CORRECT	WRONG	FOR REVIEW	NOT ANSWERED
+1	- 1/3	0	0

 The score such obtained will be the Raw Score that will be used to determine Percentage score and percentile [for the purpose of Eligibility using Cut-Offs] and Normalization [for the purpose of determining Merit / Ranking].

IMPORTANT

If any discrepancy in any question is found in the Entrance Examination, the candidate is advised to write to Associate Dean (Exam.), AIIMS, New Delhi 110 608 within 24 hours by email:

subdeanexamsaiims@hotmail.com

However, for other purposes write to Asstt. Controller (Exams) on aiims.mbbsexam2019@gmail.com

8.7 MINIMUM CUT-OFF SCORES

In accordance with decision of the Governing Body, AIIMS, New Delhi dated 26.11.2009 and the past practice adopted by AIIMS, New Delhi, the minimum cut-off necessary in the Entrance Examination to determine eligibility for admission is:

General Category : 50%

OBC (Non Creamy Layer) : 45%

SC / ST : 40%

PWBD : Cut-offs of the respective category

Since the examination will be held in two days in two shift per day, a Normalization Procedure will be used (see 8.8); the Percentile score corresponding to the above cut-offs will be used to determine eligibility. In the event of the percentiles for the four shifts in two days being dissimilar / unequal, the lower of the four will be the eligibility cut-off for that category for all candidates (i.e. all shifts). For example if the 50% marks correspond to a Percentile score of 90 in Shift 1, 92 in Shift 2, 89 in Shift 3 and 88 in Shift 4 then all those equal to or above 88 Percentile (Percentile score of 100 to 88) in all shifts will become eligible in General Category. Similar method will be adopted for the other categories to determine eligibility cut-offs. In case the examination is held in lesser number of shifts the same principle shall apply.

8.8 NORMALIZATION PROCEDURE

This year, since there would be two shifts per day, a Normalization Procedure is being adopted as decided by experts based on analysis of past MBBS Entrance Examinations conducted by AIIMS, New Delhi. This will be utilized to decide on the inter-se merit / ranking [used during Online Seat Allocation / Counseling for allotment of seats] between those who appeared for the examination.

The normalization procedure that will be adopted is based on PERCENTILES.

Percentile Scores

Percentile scores are scores based on the relative performance of all those who appear for the examination. Basically the marks obtained are transformed into a scale ranging from 100 to 0 for each group (shift) of examinees.

The Percentile Score indicates the percentage of candidates that have scored EQUAL TO OR BELOW (same or lower raw scores) that particular Percentile in that examination. Therefore the topper (highest score) of each group (shift) will get the same Percentile of 100 which is desirable. The marks obtained in between the highest and lowest scores are also converted to appropriate Percentiles.

The Percentile score is the Normalized Score for this examination.

The Percentile Scores will be calculated to 7 decimal places to avoid bunching effect and therefore reduce ties.

In this method of scoring the HIGHEST SCORE in each paper (irrespective of the raw scores / percentage obtained) will be the 100 Percentile indicating that 100% of candidates have scores *equal to or lesser than* the the highest scorer/ topper for that shift. For example, in Shift 1 if the highest score is 80%, in Shift 2 the highest score is 82%, in Shift 3 the highest score is 78% and in shift 4 the highest score is 79%, all the highest scores would be normalized to 100 Percentile for their respective group / shift.

The lowest score would have a percentile depending on the total number of candidates who have taken the examination. Supposing 100000 students have taken the examination in a Shift and the highest score (A) for that group / shift is 160 / 200 (80%) and the lowest score (B) is -3 / 200 (-1.5%). If there is no other candidate who has scores equal to either A or B, then the Percentile Score of A, the top scorer, shall be 100 [because all or 100% of candidates have scored EQUAL TO OR LESS THAN A]. The Percentile Score of B, the lowest scorer, shall be 0.001 since the percentage of candidates with scores EQUAL TO OR BELOW would be 0.001 [(1/10000)*100]. If another candidate (C) had a raw score similar to that of A, then both A and C would have a Percentile Score of 100. Similarly if another candidate (D) had a raw score equal to that of B then both B and D would have a Percentile score of 0.002 [(2/100000)*100]. Ties would therefore have similar Percentiles.

The following is a further explanation of the interpretation of the scores in an examination (such as one shift) with **100 candidates**.

- If candidate A's Percentile score is 100, it indicates that amongst those who have taken the examination, 100% have scored either EQUAL TO OR LESS THAN the candidate A. It also indicates that no candidate has scored more that candidate A.
- If candidate B's Percentile score is 90, it indicates that 90% of the candidates who have taken the examination have scored either EQUAL TO OR LESS than candidate B. It also indicates that remaining candidates have scored more than candidate B.
- If candidate C's Percentile score is 50, it indicates that 50% of the other candidates who have taken the examination have scored either EQUAL TO OR LESS than candidate C. It also indicates that remaining half of those who took the examination have scored more than candidate C.
- If candidate D's Percentile score is 30, it indicates that 30% of the candidates who have taken
 the examination have scored either EQUAL TO OR LESS than candidate D. It also indicates that
 remaining have scored more than candidate D.
- If candidate E's Percentile score is 1, it indicates that none of the candidates who have taken the
 examination have scored either EQUAL TO OR LESS than candidate E. It also indicates that all
 remaining candidates who took the examination have scored more than this candidate.

8.9 METHOD OF RESOLVING TIES

The overall merit / ranking shall be based on the Percentile scores of the Total Raw Scores.

The method adopted for breaking ties (similar Percentiles) shall be:

- 1. Biology: Higher Percentile scores in Biology will result in higher ranking
- 2. Chemistry: If Biology Percentiles do not break the tie, higher Percentile scores in Chemistry will result in higher ranking
- 3. Physics: If Biology and Chemistry Percentiles do not break the tie, higher Percentile scores in Physics will result in higher ranking
- 4. Age: If Biology, Chemistry, Physics Percentiles do not break the tie, the candidate elder by age will be ranked higher

8.10 BRIEF DESCRIPTION OF THE STEP-BY-STEP PROCEDURE FOR NORMALIZATION AND OF MERIT / RANKING IN THE AIIMS MBBS ENTRANCE EXAMINATION 2019

1. Distribution of Examinees in two shift per day

Applicants would be allotted into four groups randomly such that these groups are approximately equal in number. These four groups would be First, Second shifts on Day 1 and Day 2. In the event of lesser number of shifts, the candidates will be divided accordingly. This will ensure that there is no bias in the distribution of candidates who take the examination.

Further, with a large population of examinees spread over the entire country such possibility of a bias becomes remote.

2. Preparation of Results for each Shift

The examination results for **each shift** would be prepared in the form of

Raw Scores

Percentages

Percentiles (up to 7 decimal places) separately for each of the four subjects (Biology, Physics, Chemistry and General Knowledge) and the Total. The Percentile of the Total shall not be an aggregate or average of the Percentile of individual subjects.

The following 5 Percentiles would be calculated for each student

Let T, S1, S2, S3, S4 denote the raw marks obtained in Total, Biology, Chemistry, Physics and General Knowledge:

100 X No. of candidates from the group with TOTAL MARKS≤T Total Percentile (TP):

No. of candidates in the group / shift

100 X No. of candidates from the group with BIOLOGY \leq S1 Biology Percentile (S1P):

No. of candidates in the group / shift

100 X No. of candidates from the group with CHEMISTRY ≤S2 Chemistry Percentile (S2P):

No. of candidates in the group / shift

100 X No. of candidates from the group with PHYSICS ≤S3 Physics Percentile (S3P):

No. of candidates in the group / shift

General Knowledge

100 X No. of candidates from the group with GENERAL KNOWLEDGE ≤S4 Percentile (S4P):

No. of candidates in the group / shift

3. Preparation of Overall Rank / Merit List

The Percentile scores for the Total Marks for both shifts as mentioned above would be merged and arranged so as to derive an overall Merit List / Ranking.

Please Note that the percentile score is not the same as percentage of marks obtained.

4. Resolving Ties

In case of a tie (identical Total Percentile) the order of deciding higher rank / merit would be: Percentile in Biology, Percentile in Chemistry, Percentile in Physics, Percentile in General Knowledge, elder by age.

Example of a hypothetical scenario in the preparation of Overall Ranking / Merit

Assuming there are 100000 candidates in each shift the Hypothetical Ranking would be:

PERCENTILE : SHIFT 1 on DAY 1								
ROLL NO	TOTAL	Biology	Chemistry	Physics	General Knowledge			
A1015	100.0000000	99.9872345	100.0000000	100.0000000	100.0000000			
A1020	99.9872385	100.0000000	99.9872345	99.8957721	99.9872365			
A1050	99.9872345	100.0000000	99.9872345	99.8956720	99.9872345			
- 1			ı		- 1			
Ŷ	\	Å	\	Ŷ	Ŷ			
A1001	0.0010000	0.0010000	0.0010000	0.0010000	0.0010000			

The Percentiles in Shift 1 on Day 1 is calculated separately for the Total marks and the four subjects. The Percentile for the Total is NOT the aggregate nor the average of the Percentiles of each subject

2. A similar Table has been prepared for Shift 2 on day 1 and two shifts on Day 2

PERCENTILES: SHIFT 2 on Day 1						
ROLL NO	TOTAL	Biology	Chemistry	Physics	General Knowledge	
B2050	100.0000000	99.9872340	100.0000000	99.9872347	100.0000000	
B2035	100.0000000	100.0000000	99.9872345	99.8956721	99.9872345	
B2020	99.9872355	100.0000000	99.9872340	99.8956721	99.9872345	
- 1	- 1	- 1		- 1	1	
\	↓	Ŷ	↓	Ŷ	$ lap{}$	
B2041	0.0010000	0.0010000	0.0010000	0.0010001	0.0010000	

PERCENTILES: SHIFT 1 on Day 2					
ROLL NO	TOTAL	Biology	Chemistry	Physics	General Knowledge
C3105	100.0000000	99.9872340	100.0000000	99.9872345	100.000000 14
C3220	99.9972345	100.0000000	99.9898345	99.8956721	99.987264
C3641	99.9872355	100.0000000	99.9872345	99.8956721	99.9872324
- 1	- 1	- 1		- 1	- 1
↓	Å	↓	↓	Å	↓
C3044	0.0010000	0.0010000	0.0010000	0.0010001	0.0010000

PERCENTILES : SHIFT 2 on Day 2						
ROLL NO	TOTAL	Biology	Chemistry	Physics	General Knowledge	
D4240	100.0000000	99.9872332	100.0000000	99.9972345	100.0000000	
D4132	99.9999991	100.0000000	99.9898345	99.8756721	99.9972331	
D4332	99.9823156	100.0000000	99.9972045	98.5672107	99.9865840	
	- 1	1	- 1	1	- 1	
Ŷ	Ą	Ą	Å	Ą	Ŷ	
D4511	0.0010000	0.0010000	0.0010000	0.0010001	0.0010000	

3. The next step would be to merge the results of all four shifts using the using the **Percentiles of Total** for ranking.

	ROLL NO	TOTAL
ĺ	A1015	100.0000000
	B2050	100.0000000
	B2035	100.0000000
	C3105	100.0000000
	D4240	100.0000000
	D4132	99.9999991
	C3220	99.9972345
	A1020	99.9872385
	B2020	99.9872355
	C3641	99.9872355
	A1050	99.9872345
	D4332	99.9823156
	A1001	0.0010000
	B2041	0.0010000
	C3044	0.0010000
	D4511	0.0010000

- 4. Please note that there are some candidates with same Percentile Scores (Ties). In the next step the ties would be resolved with the sequential application of Percentile Scores of
- Biology
- Chemistry
- Physics
- Date of Birth (age)

Each of the above would be taken into consideration in the above sequence till the tie is resolved

Note: Percentile of General Knowledge and Aptitude are not taken into consideration for resolving ties.

The Final Ranking / Merit would be prepared after using resolving ties:

ROLL NO	TOTAL	BIOLOGY	CHEMISTRY	PHYSICS	AGE	REMARKS	
B2035	100.0000000	100.0000000				Total Percentile equal but Biology Percentile of	
A1015	100.0000000	99.9872345				B2035>A1015>B2050, C3105,D4240	
B2050	100.0000000	99.9872340	100.0000000	99.9872347		Total, Biology & Chemistry Percentiles equal but Physics	
C3105	100.0000000	99.9872340	100.0000000	99.9872345		Percentile of B2050>C3105	
D4240	100.0000000	99.9872332				Total Percentiles equal but Biology Percentile of B2035>A1015>B2050, C3105>D4240	
D4132	99.9999991						
C3220	99.9972345					Total Percentile D4132>C3220>A1020	
A1020	99.9872385					B 1132	
C3641	99.9872355	100.0000000	99.9872345			Total and Biology	
B2020	99.9872355	100.0000000	99.9872340			percentiles equal. Chemistry Percentile C3641>B2020	
A1050	99.9872345	100.0000000	99.9872345	99.8956720		Total Percentile	
D4332	99.9823156	100.0000000	99.9972045	98.5672107		A1050>D4332	
V	>	<		>	V	<	
A1001	0.0010000	0.0010000	0.0010000	0.0010000	22/01/2000	Since Total, Biology,	
B2041	0.0010000	0.0010000	0.0010000	0.0010000	03/02/2000	Chemistry and Physics Percentiles are equal,	
C3044	0.0010000	0.0010000	0.0010000	0.0010000	30/10/2001	according to Date of Birth, age of	
D4511	0.0010000	0.0010000	0.0010000	0.0010000	20/11/2001	A1001>B2041>C3044 > D4511	

4. The Final Ranking / Merit:

RANK	ROLL NO
1	B2035
2	A1015
3	B2050
4	C3105
5	D4240
6	D4132
7	C3220
8	A1020
9	C3641

RANK	ROLL NO
10	B2020
11	A1050
12	D4332
>	>
399997	A1001
399998	B2041
399999	C3044
400000	D4511
.0000	

5. It may be noted that for the purpose of Online Seat Allocation / Counseling and subsequent admission to any of the AIIMS, the candidate is required to obtain the minimum qualifying criteria as described under 8.7 on page 13.

SUMMARY OF EXAMINATION PATTERN (Please see the text for details and explanations)

	Trease see the text joi	details and explanations,
01	Mode of Examination	Computer Based Test (CBT) [Online]
02	Duration of Examination	3½ hours (Three hours and thirty minutes)
03	Date of Examination	Saturday 25 th May, 2019 & Sunday, 26 th May, 2019
04	Number of Shifts	02 (Two) per day [Tentative]
05	Timing of Examination	First Shift: 09.00 AM to 12.30 PM Second Shift: 03.00 PM to 06.30 PM
06	Allocation of shift	Random
07	Location of Examination Centres	Tentatively 155 cities in India
08	Language of Paper	English / Hindi
09	Type of Examination	Objective Type
10	Number of Questions	One Paper of 200 (Two hundred)
11	Type of Objective Questions	Multiple Choice Questions (MCQs) Reason Assertion
12	Distribution of Questions	Physics: 60 Chemistry: 60 Biology (Botany & Zoology): 60 General Knowledge: 10 Aptitude and logical thinking: 10
13	Distribution of Type of Questions	MCQs 140 Reason Assertion: 60* [*All subjects except General Knowledge/Aptitude]
14	Marking Scheme	Correct Answer: One mark (+)1 Incorrect Answer: Minus one-third (-)1/3 Unanswered / Marked for Review: 0
15	Method of Cut-Off	Percentile corresponding to following Percentages: General 50%, OBC (Non-Creamy Layer) 45%, SC /ST 40%. In case percentile of all shifts are unequal the lower percentile of all shifts shall be the cut off. (Details on page 11)
16	Method of determining merit	Overall merit by merging of Percentiles of Total scores of each shifts [First & Second shifts]
17	Method of resolving ties	In the following order: Percentile in Biology Percentile Chemistry Percentile in Physics Seniority by age

9.1 MERIT LIST

Based on the result of the Competitive Entrance Examination, merit lists will be prepared as below based on Percentile Scores:

- (a) Common Merit list: Subject to the Govt. of India, DOPT. O.M.No. 36011/1/98. Estt. (Res), Dated 1st July 1998, it is clarified that only such SC/ST/OBC candidates who are selected on the same standard as applied to general candidates shall not be adjusted against reserved vacancies. In other words, when a relaxed standard is applied in selecting an SC/ST/OBC candidates, for example in the age-limit, experience, qualification, permitted number of chances in written examination, extended zone of consideration larger than what is provided for General category candidates etc. the SC/ST/OBC candidates are to be counted against reserved vacancies. Such candidates would be deemed as unavailable for consideration against the unreserved vacancies. Therefore a reserved candidate will be considered on General Seat only if no relaxation of the eligibility level (i.e. % of marks) and at cut-off level in MBBS Entrance Examination is given.
- (b) Scheduled Caste candidates list
- (c) Scheduled Tribe candidates list
- (d) Other Backward Classes candidates list

In each category i.e. UR, OBC, SC & ST, the total number of candidates eligible to participate in the First Round of Online Seat Allocation /Counseling will be 4 times the number of seats available in each category. The Online Seat Allocation / Counseling for admission to MBBS course in Nine AIIMS will be held through an automated process based on the choice exercised by qualified and eligible candidates. The details of the schedule guideline and procedure will be intimated in due course on website www.aiimsexams.org.

- 9.1.1 Inter se merit of two or more candidates in the same category obtaining equal total Percentile Scores in the competitive Entrance Examination will be determined in order of:
 - (a) Candidates obtaining higher in Biology in the Entrance Examination.
 - (b) Candidates obtaining higher in Chemistry in the Entrance Examination.
 - (c) Candidates obtaining higher in Physics in the Entrance Examination.
 - (d) Candidates older in age.

For detailed explanation refer to section 8.

DECLARATION OF RESULTS

- 10.1 The list of candidates who qualify for online counseling to the M.B.B.S. course would be declared tentatively by 18th June, 2019. Roll numbers of candidates who qualify for admission will be available on AIIMS website www.aiimsexams.org.
- 10.2 The Institute will not intimate unsuccessful candidates individually regarding the result of Entrance Test. No correspondence in this regard will be entertained. However, the marks/ Percentile Scores of individual candidate will be made available on AIIMS Website www.aiimsexams.org.
- 10.3 Requests for re-evaluation/re-checking will not be entertained under any circumstances.
- 10.4 Selected candidates are required to report to the respective AIIMS to undergo **medical Examination** by a Medical Board consisting of Faculty Members set up by the respective Institute. If, in the assessment of the Medical Board, a candidate is found medically unfit to the course, then he/she will be not admitted and the decision of the Medical Board shall be final.

11.0

ANTIRAGGING MEASURES

11.1 SUPREME COURT RULES REGARDING ANTI RAGGING

As per direction of the Hon'ble Supreme Court of India, the Government has banned ragging completely in any form inside and outside the campus and all the AIIMS authorities are determined not to allow any form of ragging. Whosoever directly or indirectly commits, participates in, abets or instigates ragging within or outside any of the AIIMS shall have an FIR lodged against him/her and he/she will be suspended or rusticated from the institution and shall also be liable to be fined which may extend to Rs. 10,000/-. In case the applicant for admission is found to have indulged in ragging in the past or if it is noticed later that he/she has indulged in ragging, admission can be refused or he/she shall be expelled from the educational institution. The punishment may also include, suspension from attending the classes, withholding/ withdrawing fellowship/ scholarship and other financial benefits or withholding the result.

11.2 ANTI RAGGING REGISTRATION

Selected candidates shall register himself/herself in the website www.antiragging.in / www.amanmovement.org and take a print out and submit the self-attested printout to Academic Section with 7 days.

ADMISSION TO AIIMS, NEW DELHI

12.1 GENERAL

Admitted candidates **must attend the Orientation Programme** and join classes on 1st August, 2019 (16th July, 2019 for AIIMS, New Delhi). The admission of the candidates, who fail to join the Course by the date stipulated in the letter of intimation, shall automatically be cancelled and such seats shall then be offered to the candidates on the waiting list in order of merit in the same category.

Normally no candidate, Indian or Foreign, will be admitted to the MBBS course beyond 31st August of the year of the admission. No candidate except foreign nationals will be admitted under any circumstances beyond 31st August of the year of admission. The candidates who are admitted after 31st August will be eligible for appearing in the First Professional Examination only with the next batch of students.

Candidates selected for admission to the MBBS course at the AIIMS after verification of their eligibility and offered admission should bring the following original certificates/testimonials/documents at the time of admission:

- I. Certificate of having passed the 10+2 or equivalent Examinations, showing the subject offered by him/her in the Examination
- II. Certificate from the Board from which he/she passed the High School/Higher Secondary Examination, showing his/her date of birth.
- III. Certificate/Mark sheet from the Board from which he/she passed the 10+2 or equivalent Examination showing that he/she has secured 60% or more marks (50% in case of SC/ST/Persons with Benchmark Disability) in aggregate in English, Physics, Chemistry and Biology.
- IV. Migration Certificate from the University/Board last attended by him/her.
- V. Applicable only to candidate belonging to Scheduled Caste/Tribe/OBC/OPH Category:
 - a. SC/ST Certificate issued by the competent authority. Community should be clearly
 - b. mentioned in the certificate.
 - c. OBC Certificate issued by the competent authority. The sub-caste should tally with the **central list** of OBC. OBC candidates should not belong to Creamy layer. OBC certificate must be in the prescribed format.
 - d. Certificate from prescribed authority showing that he/she belongs to Persons with Benchmark Disability Category.

12. 2 FEES & OTHER PAYMENTS

A. Indian Nationals:

The dues are to be paid in cash immediately, after you have been declared medically fit in the Medical Board of the Institute as per details given below:

SI No.	ACADEMIC & OTHER FEES	Amount in `Rs	HOSTEL & OTHER FEES	Amount in Rs `
1	Registration Fee	25.00	Hostel Rent*	990.00
2	Caution Money	100.00	Gymkhana Fee	220.00
3	Tuition Fee	1350.00	Pot Fund	1320.00
4	Laboratory Fee	90.00	Electricity Charges	198.00
5	Student Union Fee	63.00	Mess Security (Refundable)	500.00
6			Hostel Security (Refundable)	1000.00
	TOTAL	1628.00	TOTAL	4228.00

ABOVE FEES ARE SUBJECT TO REVISION

The above payment is to be made in Cash. Please Note that Cheques, Drafts, Money Orders etc. will not be accepted in any case, Extension of date for payment of dues will not be permitted in any case.

^{*}Hostel accommodation will be provided subject to availability

B. Foreign Nationals:

Tuition fees of US \$ 75,000/-(divided in 3 equal installments for Pre-clinical phase, Para clinical phase and Clinical phase of MBBS course) will be charged from the foreign national students admitted to MBBS course at AIIMS.

12.3 SEMESTERS

First Semester: 1st August to 13th December (16th July to 13th December for AIIMS New Delhi)

Second Semester: 1st January to 15th July

M.B.B.S. students in the Pre-clinical course shall avail of full winter vacation from 14th December to 31st December and summer vacation from 16th July to 15th August. In para-clinical and clinical courses, students shall avail of only one half of the vacation. i.e. halves of Winter Vacation from 14th December to 31st December and Summer Vacation from 16th May to 15th July.

12.4 ATTENDANCE

Attendance to MBBS course is compulsory.

Every MBBS student must obtain 75% attendance in aggregate with a minimum of 65% in each of the subjects before they are permitted in the 1st, 2nd and Final Professional Examinations.

Those students who obtain 70% attendance will be permitted in the professional Examinations with the permission of Dean/Director. Such cases will be considered on the merit of each case.

Students who obtain the permission to participate in the various Inter-Medical College/Inter Institutional festivals outside the AIIMS and those who participate /organize the PULSE programme at AIIMS will be considered for some relaxation in the attendance. (Authority Academic Committee meeting held on 17/6/2005 and approved by Governing Body on 5/7/2005)

Any student with attendance less than 70% in aggregate and 65% in each of the subject will NOT BE PERMITTED IN THE 1st, 2nd & final Professional Examination.

12.5 EXAMINATIONS IN FIRST MBBS

The Schedule of semester Examinations in the First Professional MBBS is as under:

Semester Examinations	Dates
	October
First Mid Semester	Examination generally commences by the 10th day of the month and takes about 8-10 days time
	December
First End Semester	Examination generally starts in the first week of December to be
riist Eliu Seillestei	completed by 13th December and it usually takes about 8-10 days
	time
	March
Second End Semester	Examination generally commences by 10th day of the month and
	takes about 8-10 days time
First MBBS Professional Examination	July
That MDD3 Floressional Examination	Examination is generally held in the first and second weeks of July
First MBBS Supplementary Examination	November
That Wibba Supplementary Examination	Examination is generally held in the second week of November

12.6 ATTEMPTS

If a student does not qualify/pass MBBS 1st Professional Examination in 3 attempts (Regular & Supplementary) and 2nd Professional Examination/3rd Professional Examination in 04 attempts i.e. 02 regular plus 02 supplementary Examinations (for all subjects) for each phase, then the name of such students will be struck off from the rolls of the Institute. However, in case such rules are modified at any time the appropriate rules shall apply.

12.7 WEIGHTAGE FOR INTERNAL MARKS

First MBBS students who do not clear the First MBBS Professional Examination will be allowed to take the supplementary Examination only if they have 40% marks in their internal assessment in each subject independently in theory and practical components. Once they are found eligible for the supplementary exam, 25% of weightage will be carried forward from internal assessment and 75% will be allotted to the Supplementary Examination.

In case internal assessment is less than 40% the student will not be allowed to sit in the Supplementary Examination and will be made to repeat the 1st year but this non-appearance will not be counted as an attempt. The same weightage of marks will be applicable when they appear for the exam in the next year.

12.8 COMPULSORY ROTATORY INTERNSHIP TRAINING

After passing the Final M.B.B.S. Examination, all the candidates will be required to do compulsory internship for a period of one calendar year (12 months) in the hospital and rural health centers recognized by the AIIMS. During the internship period, the interns are allowed a total of 15 days leave in full term of one year. (Any Modification of rules of Internship will be notified separately).

The degree of M.B.B.S. shall be awarded after satisfactory completion of one year's internship.

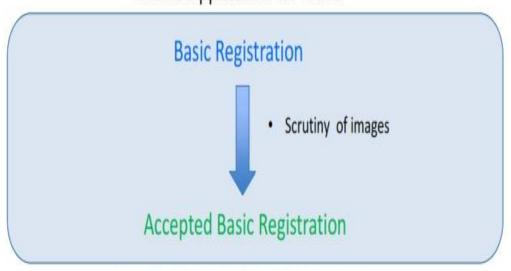


Code	States & Union Territory
01	Andhra Pradesh
02	Arunachal Pradesh
03	Assam
04	Bihar
05	Chhattisgarh
06	Delhi
07	Gujarat
08	Goa
09	Haryana
10	Himachal Pradesh
11	Jammu & Kashmir
12	Jharkhand
13	Karnataka
14	Kerala
15	Madhya Pradesh
16	Maharashtra
17	Manipur
18	Meghalaya

States & Union Territory	Code
Mizoram	19
Nagaland	20
Orissa	21
Punjab	22
Rajasthan	23
Sikkim	24
Tamil Nadu	25
Telangana	26
Tripura	27
Uttar Pradesh	28
Uttarakhand	29
West Bengal	30
Andaman & Nicobar	31
Chandigarh	32
Dadra & Nagar Haveli	33
Daman and Diu	34
Lakshadweep	35
Puducherry	36

THE PAAR PROCESS

Online Application for PAAR



Only for Accepted Basic Registrations



THE PAAR PROCESS



WHAT YOU NEED TO KNOW BEFORE YOU REGISTER

- You must read and follow all instructions and complete requirements on time.
- Whenever the Prospectus is uploaded, please take time and read carefully, however lengthy this may appear. Do not go by past practices, follow what is mentioned.
- All examination conducting bodies world wide have their own rules and guidelines that
 candidates desirous of appearing in those examinations must follow. This is applicable
 to all without discrimination. AIIMS, New Delhi follows a strict policy of scrutiny of
 applications and applicants to ensure security and integrity during examinations. These
 measures are necessary to prevent unfair means and protect the interests of honest
 candidates.
- It is in your interest that you do not delay completing necessary formalities. While
 AIIMS may send e-mails / SMS as a facility; please do not wait for such notifications.
 Starting and closing dates of various activities are available in the website
 <u>www.aiimsexams.org</u>. You must follow these dates as specified irrespective of whether
 you receive or do not receive e-mails/SMS.
- In case of difficulty please contact the toll free number during the specified time and send e-mail to the appropriate e-mail id only from your registered e-mail id giving all particulars including your Candidate ID etc.
- you should never contact any official of AIIMS to request for condoning delays or formalizing incomplete registrations. This will amount to canvassing, is viewed very seriously and may lead to cancellation of candidature and appropriate action.

PROCEED TO BASIC REGISTRATION

UNDERGRADUATE COURSES

Are you school-going / completed schooling?

Click on UNDERGRADUATE COURSES if you are interested in applying for MBBS,

BSc (Nursing), BSc (Paramedical) Courses

POSTGRADUATE COURSES

Are you pursuing graduation / completed graduation?

Click on POSTGRADUATE COURSES if you are interested in applying for MD, MS, DM (6 years), MCh (6 years), MDS,

MSc (Nursing), other MSc Courses

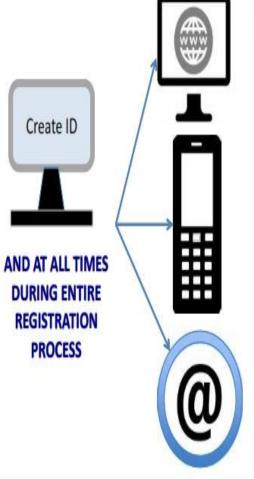
DOCTORAL & SUPERSPECIALTY COURSES

Are you pursuing post graduation / completed post graduation?

Click on DOCTORAL & SUPERSPECIALTY COURSES if you are
interested in applying for PhD,

Fellowship, DM (3 Years), MCh (3 years),
MD (Hospital Administration) Courses

WHAT DO YOU NEED TO REGISTER: CREATION OF ID



Computer with internet connection

Valid Mobile Phone Number that will remain with you so that you may receive notifications at all times

Valid e-mail id that will remain with you so that you may receive notifications at all times.

In case you have given a Mobile Phone Number or an e-mail id that belongs to someone else and are routinely not accessible by you; you are unlikely to complete all process in time, including downloading of Admit Card and subsequently, you may not be able to participate in the Online Seat Allocation Process. Therefore please be careful before providing these numbers.

WHAT DO YOU NEED TO REGISTER: BASIC REGISTREATION

YOU MUST HAVE AN ID CREATED AND A PASSWORD SHOULD HAVE BEEN GENERATED AND SENT TO YOU BY E-MAIL AND SMS (REMEMBER LOGIN ID AND PASSWORD)

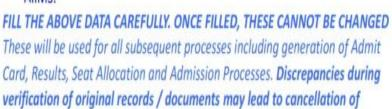
PERSONAL AND OTHER DATA

- YOUR NAME: As in / as will appear in 12th Marks Sheet
- FATHERS NAME: As in your records
- MOTHERS NAME: As in your records

candidature

- ADDRESS: According to address proof that you have
- DATE OF BIRTH: As in / as will appear in 10th Marks Sheet
- CATEGORY: Please have relevant valid Certificate well in hand
 OBC Certificates should be valid for Central Government institutions and within the validity date as mentioned in the prospectus which should be valid

Disability Certificate should be according to approved guidelines as indicated in the AIIMS website (www.aiimsexams.org) . You may be required to upload a scanned copy for scrutiny by the Medical Board of AIIMS.





WHAT DO YOU NEED TO REGISTER: BASIC REGISTRATION

YOU MUST HAVE AN ID CREATED AND A PASSWORD SHOULD HAVE BEEN GENERATED AND SENT TO YOU BY E-MAIL AND SMS

PERSONAL AND OTHER DATA

. ID CARD DETAILS: Any one of the following Photo Identity Cards are valid



AADHAR CARD



PASSPORT



VOTERS CARD / EPIC



ORIGINAL PHOTO ID WILL HAVE TO BE PRODUCED FOR ENTRY AT EXAMINATION CENTRES

PAN CARD



DRIVING LICENCE



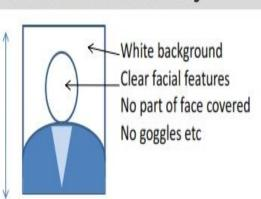
ORIGINAL 12TH BOARD ADMIT CARD / HALL TICKET WITH PHOTO ISSUED WITHIN PAST TWO YEARS (ONLY FOR UG COURSES)

WHAT DO YOU NEED TO REGISTER: BASIC REGISTRATION

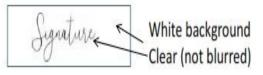
Make sure you have a scanned copy of your photograph, signature and thumb impression of your left thumb before you begin For details visit the website www.aiimsexams.org



Taken professionally (Not Mobile phone) Within last six months



Signature on a white paper preferably using a black pen



Left thumb impression on a white paper

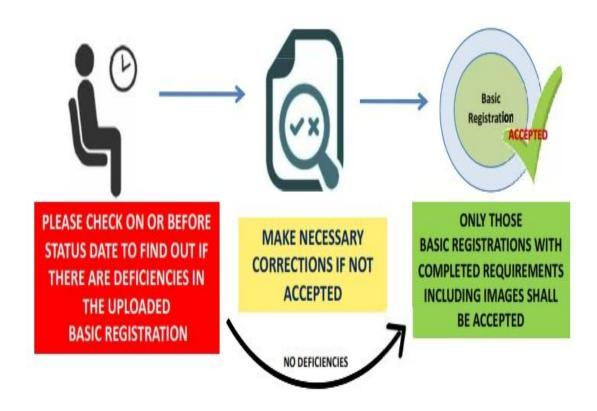


White background Clear impression of lines (not blurred or smudged)

WHAT DO YOU NEED TO REGISTER: BASIC REGISTRATION



KEEP A PRINT OUT OF THE UPLOADED AND ALSO ACCEPTED BASIC REGISTRATION



WHAT DO YOU NEED TO REGISTER: GENERATION OF CODE FOR FINAL REGISTRATION

CODE IS GENERATED ONLY FOR FINAL REGISTRATION FOR A SPECIFIC COURSE



- BASIC REGISTRATION SHOULD
 HAVE BEEN ACCEPTED
- SCHEDULE FOR FINAL
 REGISTRATION OF THE COURSE
 MUST BE ANNOUNCED



WHAT DO YOU NEED TO REGISTER: **FINAL REGISTRATION**

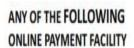
GENERATED CODE FOR THE PARTICULAR EXAMINATION



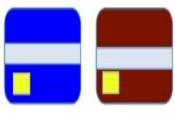


QUALIFICATION DETAILS


According to eligibility requirements







CHOOSING OF AVAILABLE CITY FOR EXAMINATION





NET BANKING

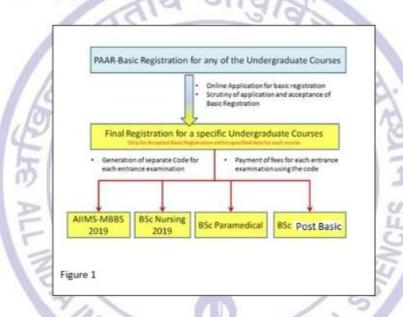




User Manual for PAAR-Basic Registration

Purpose of PAAR Basic Registration

The PAAR basic registration is designed to allow a candidate to make a single unique basic registration that then can be used for taking any of the entrance examination for undergraduate courses conducted by AIIMS for year 2019 onwards. Once a candidate has created a basic registration within a specified date and it has been accepted within the specified date then the same can be used for taking any of the entrance examination such that a candidate need not go through the whole process again and again for different examinations (Figure 1).



Important Note for AlIMS-MBBS 2019 and B.Sc(H) Nursing/B.Sc Nursing (Post-Basic)/B.Sc(Paramedical Courses) 2019 entrance examination:

- For AIIMS-MBBS 2019 and B.Sc(H) Nursing/B.Sc Nursing (Post-Basic)/B.Sc(Paramedical Courses)-2019, interested candidates must complete the basic registration by 03rd January, 2019.
- The application of candidates who have completed basic registration by 03rd January, 2019 will be scrutinized for quality of images (photograph, signature, thumb impression) uploaded by them.
- Application of candidates who have uploaded images (photograph, signature, thumb impression) as prescribed in instructions will be accepted for generation of code and payment of fees for AIIMS-MBBS 2019 and B.Sc(H) Nursing/B.Sc Nursing (Post-Basic)/B.Sc(Paramedical Courses)-2019 entrance examination.

Step by Step Procedure of Basic Registration

Type or copy & paste www.aiimsexams.org in the address bar of the browser to access official web-portal. The home page is shown in the figure 1. Click on Basic Registration for Undergraduate Courses as shown by purple box and yellow arrow.



To begin: Click on the New Basic Registration Button for starting the process of basic registration as indicated in figure 2 by a purple box and yellow arrow. You will be shown list of information that you will need for completion of the basic registration. Click on Proceed as shown in figure 3 by a purpose box and yellow arrow. You will now be shown a flow chart of process. Click on Proceed as shown in figure 4 by a purple box and yellow arrow to start the Step 1 of basic registration.



		To 8 Free Number: 9009117995, (Teninge:	5/29 AM to 5/29 PM. Monday to Saturday I			
MATERIAL STREET	Non-Seath	Tentitope	Plat Sold Regulation From			
	Tower Burner () and common for a finance and a financ	The DISTRIPTION OF THE CONTROL OF THE CONTROL OF THE THE PROPERTY OF THE CONTROL OF T				
		per has assest it flatter to easy for their straight flattered.				

Step 1: Basic Details

Carefully enter the person details, contact information (email address and mobile phone number) and address for correspondence. Kindly double check the information that you enter in the form. It may not be possible make changes once it is submitted. All further communication will be done ONLY on the email address and mobile phone number provided by you. Fill in the information required, preferably in sequential manner and click on Generate Registration ID and password button as shown in the figure 4 by a purple box and yellow arrow.



On clicking the button, the Registration ID and Password will be sent to email address and mobile phone number provided by you in the Step 1 of basic registration. Use these to login and complete Step 2 of basic registration.

Step 2: Uploading of Digital images of photograph, signature and thumb impression

Use the Registration ID and password to login from Applicant Login Zone to complete Step2.



Prepare the digital images as describe in instruction to prepare digital images link to avoid rejection of basic registration form. Upload the digital images and click the submit button. The digital images uploaded by you will be scrutinized for the quality and adherence to instructions. It may upto 7-10 days for this process depending upon the number of applicants. You are advised to regularly check the status in MyPage after login.

Step 3: Print the registration form

Prepare the digital images as described in instruction to prepare digital images link to avoid rejection of basic registration form.



Uploading of digital Images of Photograph, Signature and Thumb-print **is mandatory**. Read and follow the instructions given below to avoid inconvenience and rejection of application form due to uploading of **improper** digital images.

Prepare the digital images in advance to avoid delays/inconvenience while filling the online application form.

Instructions for photo upload:

Digital image of your photo can be made in two ways

- a. Clicking your photo using a digital device (camera etc)
- b. Scanning of already available photograph

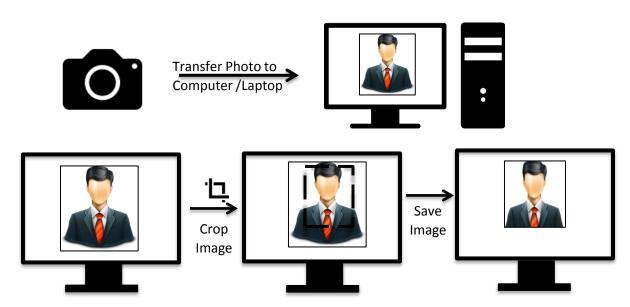
Click a photo using a digital device

1. Clicking your photo

- a. Stand/sit against a white background.
- b. Click colour photograph in **bright light** using any digital device (preferably with > 5 megapixel resolution). Avoid using flash as it tends to create a shadow on the white background.
- c. Look straight into the camera (to avoid angulation of face).
- d. Ensure that your eyes and both ears are clearly visible on the photograph.

2. Editing of digital photograph

- **a.** Transfer the photograph from the digital device to a computer/laptop.
- **b. Crop** the photograph such that your head, shoulders are visible and occupy most of the image.
- c. Resize the image to 50 100 Kb (maintain aspect ratio, i.e. height and width ratio to avoid distortion of image)



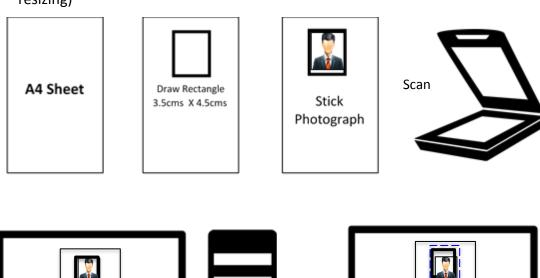
In case you already have a professionally clicked passport size colour photograph follow the following procedure to prepare scanned image of the same.

1. Before you scan the photograph ensure that


- a. Photo has been taken against a white background without a border and clearly shows your face, eyes and both ears.
- b. The photograph is of standard passport size (3.5 cm X 4.5 cm, width X height)
- c. The photograph is recent (within 6 months of online application).

2. Scanning of passport size photograph

- **a. Draw a Box** of 3.5 horizontal and 4.5 vertical size (3.5 cm x 4.5 cm) on a white sheet of paper using a pencil.
- b. Paste the photograph in the box drawn.
- c. Put the paper with photograph in the scanner and scan only the box with photograph (do not scan the whole sheet of white paper). Set the scanning to 200 dpi and scan the photograph. During scanning most software allows selection of the desired area for final scanning after initial preview & scan.
- **d.** Save the scanned images as jpg/jpeg/gif/png as "Photograph.jpg" or "Photograph.jpeg" or "Photograph.gif" or "Photograph.png"
- e. Resize the scanned image to 50 100 Kb. Use any image editing software to size the image. Maintain the aspect ratio (i.e. relationship of height vs width while resizing)







Scan only photograph NOT entire sheet

Checklist before uploading digital image of photo

- 1. Photograph is in colour with white background.
- 2. Your face is clearly visible.
- 3. Size of the image is between 50-100 kb.
- 4. Image is in .jpg/.jpeg/.gif/.png format.
- 5. Image is not blurred in the process of editing.

Instruction for preparing digital image of signature

Putting signature inside a box on a white sheet

- 1. Draw a box of 6 cm x 3 cm (width*height) on a white paper sheet with a pencil.
- 2. Take a thick tip black/blue ink pen (preferably fountain pen).
- 3. The person who will be appearing in the examination should sign within the drawn box (full signature).
- 4. Following kind of signatures are **NOT** acceptable:
 - Signature containing Initials only
 - Signature in CAPITAL LETTERS
 - Signature with overwriting

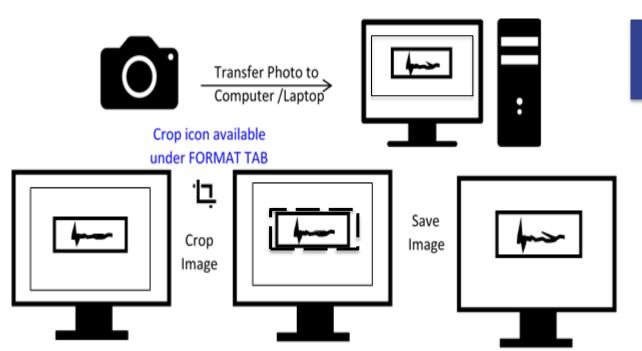


Digital image of your Signature can be made in two ways

- A. Using a digital device to directly image (i.e. camera)
- B. Scanning the signature

A. Preparing digital image of signature using a digital device (camera)

- 1. Clicking image of signature using a digital device.
 - a) Click the signature within the box in bright light conditions using any digital device (preferably with > 5 megapixel resolution). Avoid using flash.
 - b) Check the shadow of your hands/camera/smartphone etc. does not fall on the sheet.

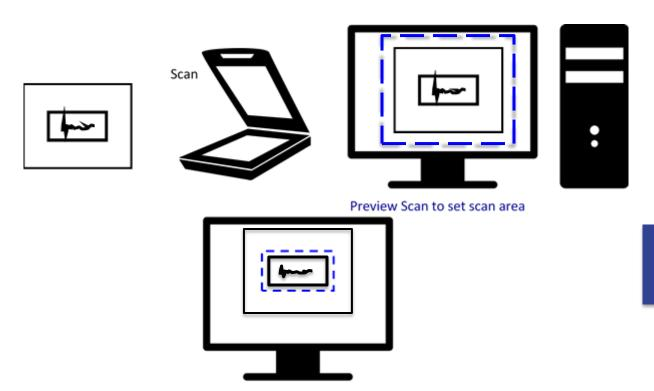


2. Editing digital image of the signature

- a. Transfer the digital image to a computer/laptop.
- b. If required, use **auto-correct feature** of image editing software so that the signature is clear against a white background.
- **c. Crop** the image such that borders of box are reached.
- **d. Resize** the image to 20 100 Kb (maintain aspect ratio, i.e. height and width ratio to avoid distortion of image)

B. Scanning the signature

- 1. Set the scanner to 200 dpi and scan only the box with signature (DO NOT scan the whole sheet)
- 2. Save the scanned signature as .jpg/.jpeg/.gif/.png image.
- 3. Re-size the image to 20 to 100 Kb. Size of the image can be checked by right click on the image and then go to "Properties" link. (Click here to know how to resize a scanned image)



Scan only BOX with Signature NOT entire sheet

1. Signature is clear and without overwriting and against white background

- 2. Image size is between 20 to 100 Kb
- 3. Image is in .jpg/.jpeg/.gif/.png format.

Checklist before uploading digital of signature

4. Image is not blurred in the process of editing.

Instruction for preparing digital image of thumb print

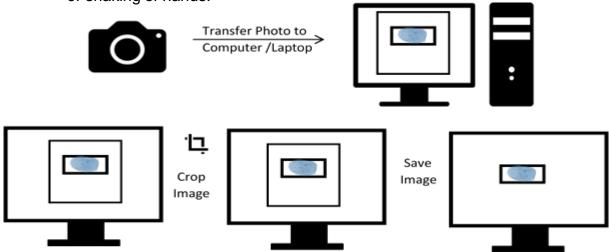
Taking a thumb-print

- 1. Draw a box of 4 cm x 3 cm (width x height) on a white sheet of paper (you may draw more than 1 box to take multiple thumb print and select the best).
- 2. Use a fresh blue/black colour ink pad.
- 3. Practice on a sheet of paper to get the proper thumb-print especially the density or darkness of the colour. The impression of the print should be clear and readable; neither dark nor smudged or light.
- 4. Clean your hands and dry them before you begin (oil/dirt can obscure the prints)
- 5. Gently press your **LEFT THUMB** against the ink pad and take a horizontal print of your left thumb within the box. Do not press too much or wriggle as it may lead to smudging of print. Preferably take impressions of thumb in more than box.



Preparing digital image of thumb-print using a digital device (camera/smart phone etc)

- 1. Clicking image of thumb-print using a digital device.
 - a. Click the image in **bright light conditions** using any digital device (preferably with > 5-megapixel resolution). Avoid using flash.
 - b. Check the shadow of your hands/camera/smartphone etc. does not fall on the sheet.
 - c. Click the image and check that it is not blurred due to low light conditions or shaking of hands.

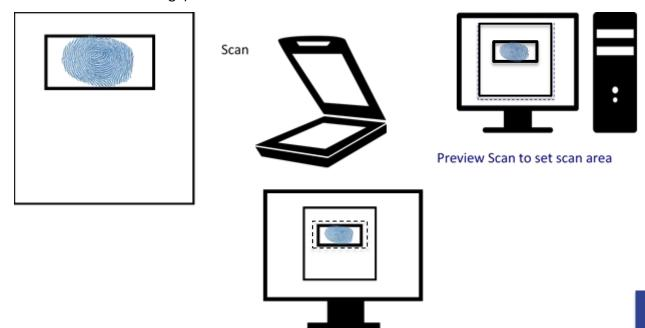


3. Editing digital image of the thumb-print

- a. Transfer the digital image to a computer/laptop.
- b. If required, use **auto-correct feature** of image editing software so that the signature is clear against a white background.
- **c. Crop** the image such that borders of box are reached.
- **d.** Resize the image to 20 100 Kb (maintain aspect ratio, i.e. height and width ratio to avoid distortion of image)

Preparing digital image of thumb-print using a scanner

- 1. Set the scanner to 200 dpi and scan only the box with signature (**DO NOT** scan the whole sheet)
- 2. Save the scanned image of thumb-print as .jpg/.jpeg/.gif/.png image.
- Re-size the image to 20 to 100 Kb. Size of the image can be checked by right click on the image and then go to "Properties" link. (<u>Click here</u> to know how to resize a scanned image)



Scan only BOX with Thumb Impression NOT entire sheet

Checklist before uploading digital image of thumb-print

- 1. Thumb-print and lines are clearly visible against white background
- 2. Image size is between 20 to 100 Kb
- 3. Image is in .jpg/.jpeg/.gif/.png format.
- 4. Image is not blurred in the process of editing.

A3.1: INSTRUCTIONS ON ACCEPTABLE PHOTOGRAPH

Not acceptable Photograph	Reason for Rejection	Acceptable
(0-5)	Poor digital Resolution(100x75)	
9	Facial area is less than 50% of total	
	Coloured background	
	Shadowon face	
	Dark/Tinted Spectacles or Sunglasses	

A3.1: INSTRUCTIONS ON ACCEPTABLE PHOTOGRAPH

Not acceptable Photograph	Reason for Rejection	Acceptable
	Too much glare on spectacles	
	Spectacle rim over eyes	
	Lock of hair over eyes	
	Not looking straight into camera	
	Cropped image	

A3.1: INSTRUCTIONS ON ACCEPTABLE PHOTOGRAPH


Not acceptable Photograph	Reason for Rejection	Acceptable
	Improper flash or Improper lighting	
	Photo taken with mobile phone (including "selfies") resulting in distorted face	
	Distortion due to enlargement of an original smaller image	
	Black & White Photographs	

A3.2 INSTRUCTIONS FOR UPLOADING LEFT THUMB IMPRESSION

Instructions for Thumb Print upload:

- 1. Draw a box of 4 cm horizontal and 3 cm vertical (4cmX 3cm)
- 2. Left thumb impression is required. Use a blue/black ink pad for the thumb impression.
- 3. Put your thumb print in the box drawn on paper sheet. Do not press thumb too hard or too light. Practice on a sheet of paper before hand so that the right amount of pressure is applied to obtain a clear impression of the lines/curves of thumb impression. Please ensure that the ink is on the entire area of the thumb required for the impression.
- 4. Scan the box containing the Thumb print only, not the whole sheet at 200 dpi. During scanning most software allows selection of the desired area for final scanning after initial preview & scan.
- 5. Save the scanned images as jpg/jpeg/gif/png as "Left Thumb Impression.jpg" or "Left Thumb Impression.jpeg" or "Left Thumb Impression.png"
- 6. Size of the scanned image should be between a minimum of 20 KB and maximum of 100 KB)

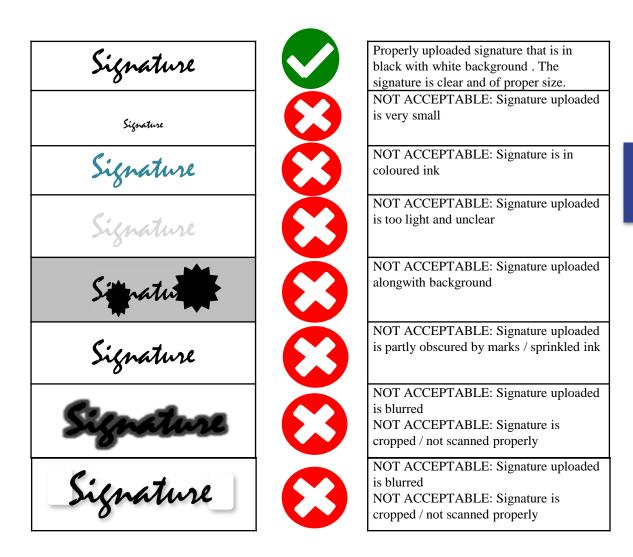
While uploading Left Thumb Impression during Online Registration, please refer following Not Acceptable/ Acceptable sample Left Thumb Impression images.

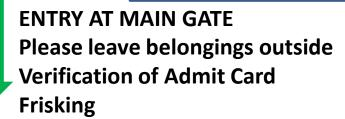


A3.3 INSTRUCTION FOR UPLOADING SIGNATURE

- 1. Draw a box of size 6 cm horizontal and 3 cm vertical (6cmX 3cm)
- 2. Use a thick tip black/blue ink pen (preferably fountain pen)
- 3. Sign inside the box drawn only. Signature should be clear without overwriting
- 4. Scan the box containing the signature only, not the whole sheet at 200 dpi. During scanning most software allows selection of the desired area for final scanning after initial preview & scan.
- Save the scanned images as jpg/jpeg/gif/png as "Signature.jpg" or "Signature.jpeg" or "Signature.gif" or "Signature.png"
- Size of the scanned image should be between a minimum of 20 KB and maximum of 100 KB)

While uploading Signature during Online Registration, please refer following Not Acceptable/ Acceptable sample Signature images.





Directions to Allotted Hall / Room / Lab

FOLLOW DIRECTIONS TO ALLOTTED SEAT



FOLLOW DIRECTIONS TO ALLOTTED SEAT

Examination Hall

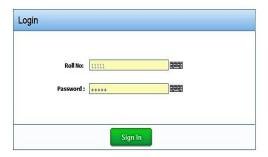
Buffer Computer

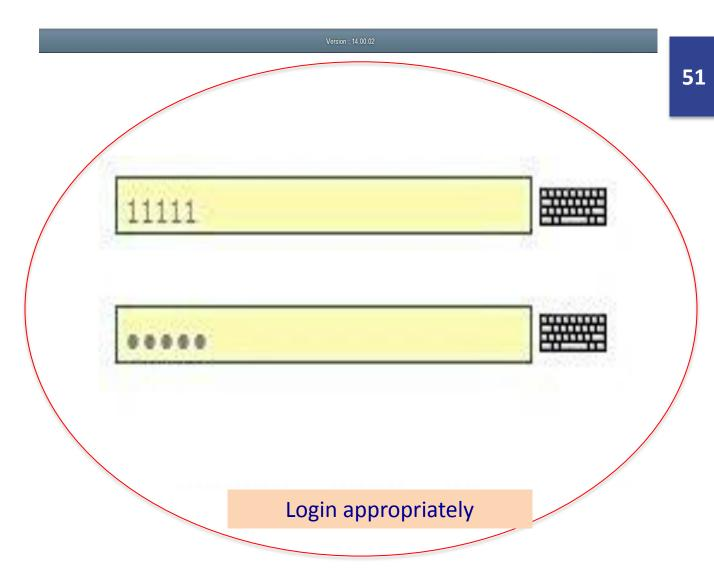


- REMAIN SEATED IN THE ALLOTTED SEATED AND FOLLOW INSTRUCTIONS
- FAMILIARIZE WITH LOGIN PROCEDURES
- DO NOT USE KEY BOARD
- IN CASE OF DIFFICULTY RELATED TO LOGIN ETC SEEK ASSISTANCE OF INVIGILATORS ON DUTY
- BUFFER COMPUTERS ARE TO BE USED ONLY IN CASE OF TECHNICAL DIFFICULTY WITH ALLOTTED COMPUTER

A5.1 LOGIN









Candidate Details

Roll No : 11111

Name : John Smith

Date of Birth (DD-MM-YYYY): 22-05-1988

Back

Check details



Time Left :209:39 John Smith

Note the Countdown Clock in the upper right hand corner. It will start with the allotted time and become zero at the end of the Examination.

The countdown timer will start whenever **you** begin the Examination and will end at the allotted time.

If for any technical reason your Examination stops, or you are logged out, the countdown timer will stop and the timer will resume from the time where it stopped, as soon as your Examination starts again.

Even if you are shifted to a buffer computer, the count down timer will resume similarly from the time you stopped the Examination.

You need not worry about losing time should the Examination stop due to technical reasons. You can be reassured that the countdown timer will function only when the Examination is in progress.

AIIMS MBBS 2015 Shift 1

General Instructions:

- 1. Total duration of examination is 3:30 hrs. Test Duration 210 minutes
- The clock will be set at the server. The countdown timer in the top right corner of screen will display the remaining time available for you to complete the examination.
 When the timer reaches zero, the examination will end by itself. You will not be required to end or submit your examination.
- 3. For any reason the examination stop (eg. Logged out of computer, technical failure etc.) the clock will stop. The count down will start after on resuming the examination. Therefore you will not loose any time for such reasons.
- 4. The Question Palette displayed on the right side of screen will show the status of each question using one of the following symbols:



You have not answered the question.



You have answered the question



You have NOT answered the question, but have marked the question for review



You have answered the question, but marked it for review.

 The Marked for Review status for a question simply indicates that you would like to look at that question again. If a question is answered and Marked for Review, your answer for that question will NOT be considered in the evaluation.

Navigating to a Question:

- 6. To answer a question, do the following:
 - Click on the question number in the Question Palette at the right of your screen to go to that numbered question directly. Note that using this option does NOT
 save your answer to the current question.
 - Click on Save & Next to save your answer for the current question and then go to the next question. If you do not "Save & Next" the answer will not saved and the question will be marked as 'Not Answered'.
 - 2 Clinto on Mart for Davier & Nort to made were mention for environ and then so to the next mention

Next >>

Version: 14.00.02



AIIMS MBBS 2015 Shift 1

5. The Marked for Review status for a question simply indicates that you would like to look at that question again. If a question is answered and Marked for Review, your answer for that question will NOT be considered in the evaluation.

Navigating to a Question:

- 6. To answer a question, do the following:
 - Click on the question number in the Question Palette at the right of your screen to go to that numbered question directly. Note that using this option does NOT save your answer to the current question.
 - Click on Save & Next to save your answer for the current question and then go to the next question. If you do not "Save & Next" the answer will not saved
 and the question will be marked as 'Not Answered'.
 - 3. Click on Mark for Review & Next to mark your question for review, and then go to the next question.
- 7. You can view all the questions by clicking on the Question Paper button. Note that the options for multiple choice type questions will not be shown.

Answering a Question :

- 8. Procedure for answering a multiple choice type question:
 - 1. To select your answer, click on the button of one of the options
 - 2. To deselect your chosen answer, click on the button of the chosen option again or click on the Clear Response button
 - 3. To change your chosen answer, click on the button of another option
 - 4. To save your answer, you MUST click on the Save & Next button
 - To mark the question for review, click on the Mark for Review & Next button. If an answer is selected for a question that is Marked for Review, the answer will NOT be considered in the final evaluation.
- To change your answer to a question that has already been answered, first select that question for answering and then follow the procedure for answering that type of
 question.
- 10. Note that ONLY Questions for which answers are saved after answering will be considered for evaluation.

Navigating through sections:

- 11. Sections in this question paper are displayed on the top bar of the screen. Questions in a section can be viewed by clicking on the section name. The section you are currently viewing is highlighted.
- 12. After clicking the Save & Next button on the last question for a section, you will automatically be taken to the first question of the next section.
- 13. You can move the mouse cursor over the section names to view the status of the questions for that section.
- You can shuffle between sections and questions anytime during the examination as per your convenience.

Next >>

Version : 14.00.0



Read Instructions and familiarize with the procedures

55

AIIMS MBBS 2015 Shift 1

- 1. This is a Mock test. "Mock test is meant to create awareness about the test delivery system, contents, timing & instructions. It is just for sample only, actual instructions and other content will be different on the day of examination. Please Read the instructions carefully before start the examination."
- 2. The Question paper displayed is only for practice purposes. Under no circumstances it should be presumed as a sample paper.
- Pen, Pencil, Cell phones, pagers, calculators, Pen Drives, Tablets or any electronic devices are strictly prohibited. Please make arrangements for their custody as no arrangements have been made at the centers for their custody.
- 4. If any electronic device is found with the candidate even if it is switch off, it will be considered as use of unfair means and improper conduct and failure to comply with the instructions will entail expulsion/ cancellation of candidature including appropriate legal action.
- 5. Follow the instruction given on screen before/after online exam.
- 6. Use of keyboard during the exam is strictly prohibited. Wherever use of keyboard is needed a virtual keyboard will appear on screen automatically.
- 7. Always maintain peace, discipline and silence during the examination process.
- 8. AIIMS reserves all rights to verify identity and genuineness of each candidate by taking thumb impression and photograph of the candidate or by any other means.
- 9 Candidate cannot leave before completion of exam.

<< Previous

Thave read and understood the instructions. All Computer Hardwares allotted to me are in proper working condition. I agree that I am not carrying any prohibited gadget like mobile phone etc. I any prohibited material with me into the exam hall. I agree that in case of not adhering to the instructions, I will be disqualified from taking the exam.

I am ready to begin

Version : 14.00.02

AIIMS MBBS 2015 Shift 1

and other content will be different on the day of examination. Please Read the instructions carefully before start the examination."

- 2. The Question paper displayed is only for practice purposes. Under no circumstances it should be presumed as a sample paper.
- Pen, Pencil, Cell phones, pagers, calculators, Pen Drives, Tablets or any electronic devices are strictly prohibited. Please make arrangements for their custody as no arrangements have been made at the centers for their custody.
- 4. If any electronic device is found with the candidate even if it is switch off, it will be considered as use of unfair means and improper conduct and failure to comply with the instructions will entail expulsion/cancellation of candidature including appropriate legal action.
- 5. Follow the instruction given on screen before/after online exam.
- 6. Use of keyboard during the exam is strictly prohibited. Wherever use of keyboard is needed a virtual keyboard will appear on screen automatically.
- 7. Always maintain peace, discipline and silence during the examination process.
- 8. AIIMS reserves all rights to verify identity and genuineness of each candidate by taking thumb impression and photograph of the candidate or by any other means.
- 9. Candidate cannot leave before completion of exam.

AllMS wishes you all the best for the Examination!

<< Previous

In lawe read and understood the instructions. All Computer Hardwares allotted to me are in proper working condition. I agree that I am not carrying any prohibited gadget like mobile phone etc. / any prohibited material with me into the exam hall. I agree that in case of not adhering to the instructions, I will be disqualified from taking the exam.

I am ready to begin

Version : 14.00.02

Read Instructions and familiarize with the procedures



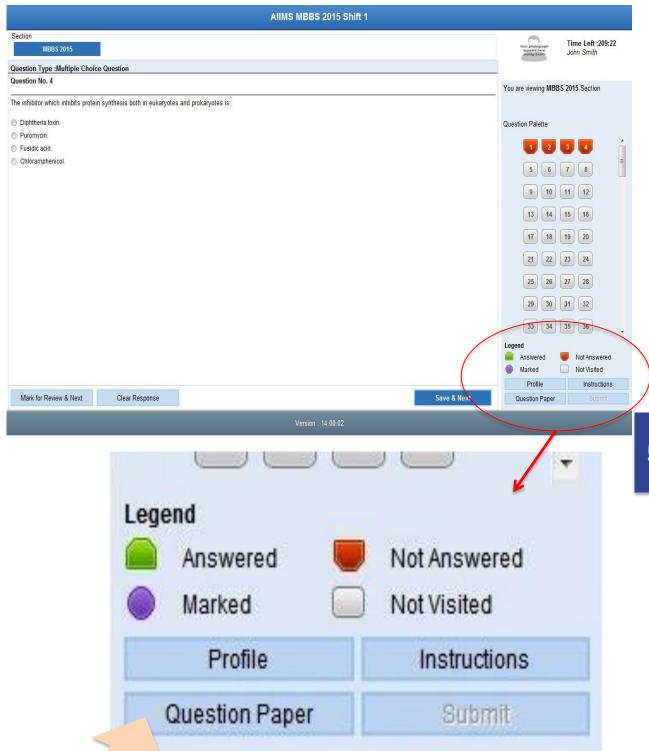


A5.4 COLOURED CODED SCHEME REGARDING STATUS OF VISITED AND ANSWERED QUESTIONS

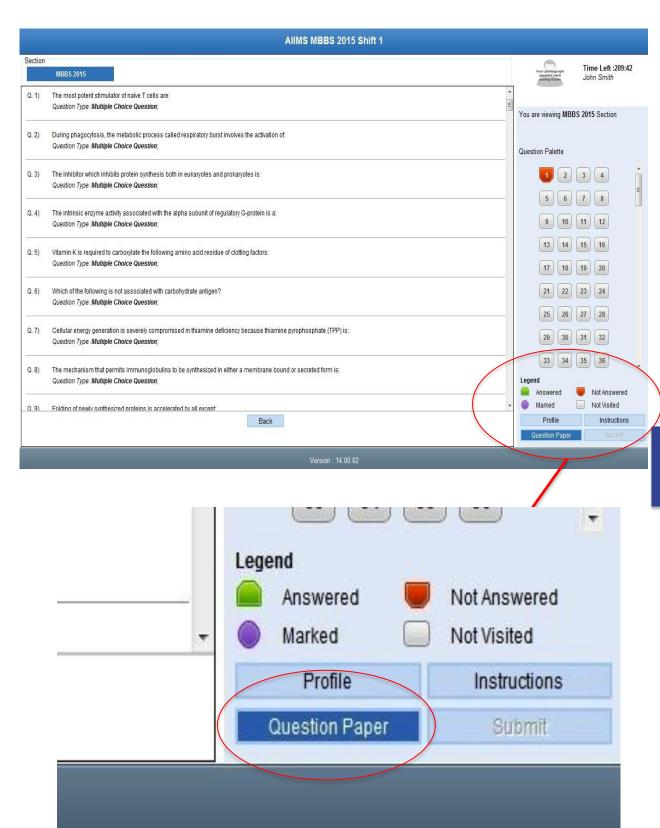
- You have not visited the question yet.
- You have not answered the question.
- You have answered the question.
- You have NOT answered the question, but have marked the question for review.
- You have answered the question, but marked it for review.

In case you have marked a question for "Review" it means you have NOT submitted your final answer for that question but would like to visit the question, perhaps, later and finalize the answer.

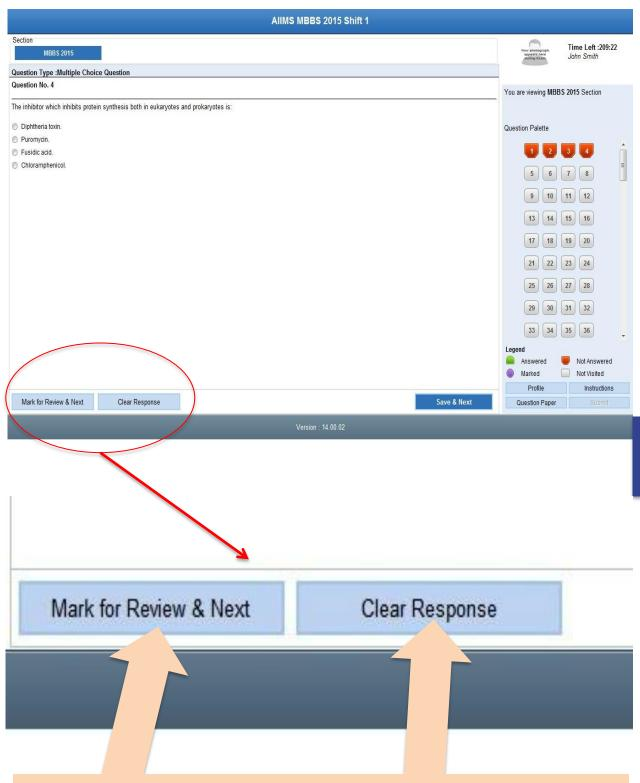
QUESTIONS MARKED FOR REVIEW SHALL BE TREATED AS AN UNANSWERED QUESTION AND NO MARKS SHALL BE AWARDED NOR DEDUCTED



Default view is one question with options per screen. In case you want to see all questions click on "Question Paper" You may also visit your Profile or Instructions at any time.

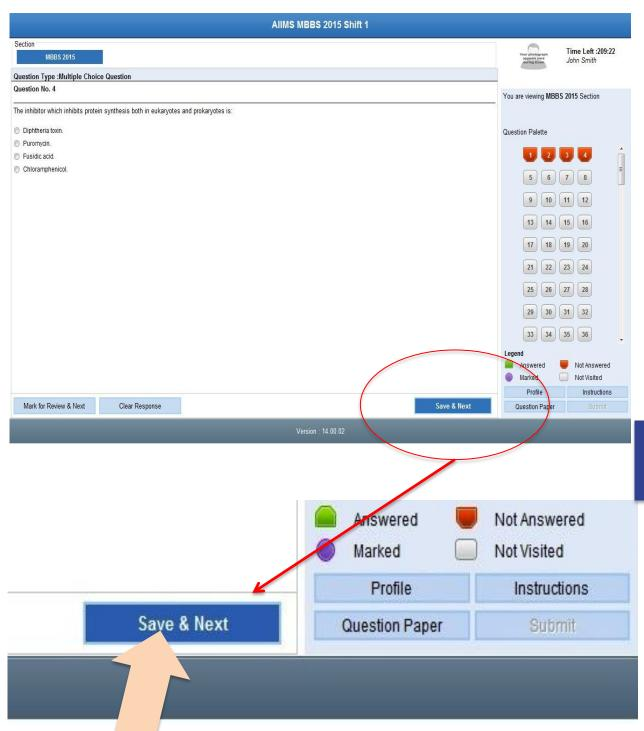


"Question Paper" view
Please note that Questions can be answered in the
default view only and not in the "Question Paper View".



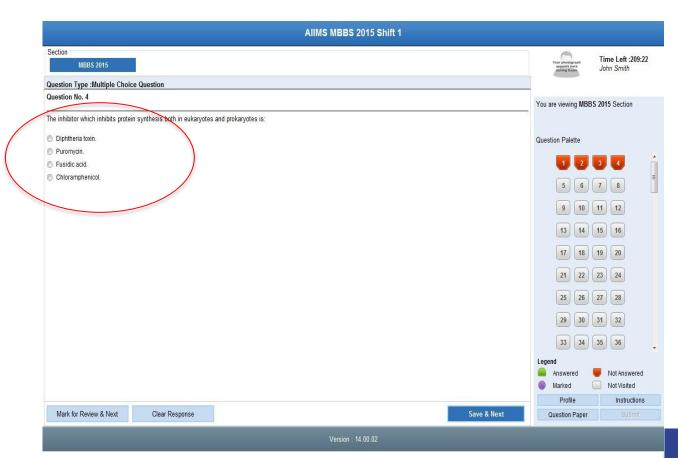
You may mark for Review (with the intention of visiting the question later) or clear the Response or answer.

Please note that Questions marked for Review will be treated as unanswered and NO MARKS shall be awarded or deducted



Save your responses.

Please note that responses saved as "Review" shall not be marked.



Section

MBBS 2015

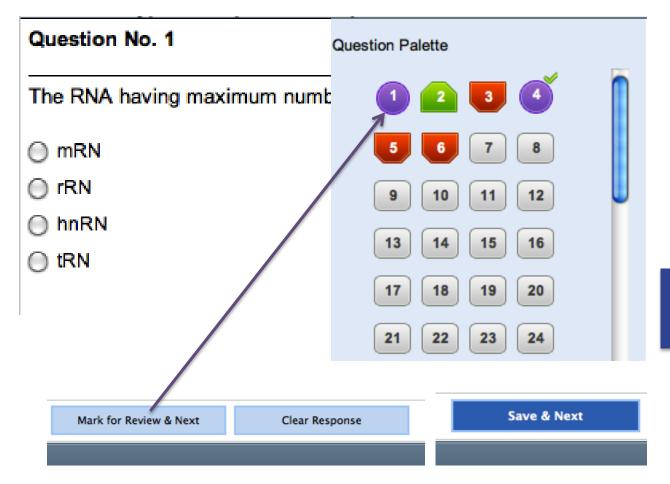
Question Type : Multiple Choice Question

Question No. 4

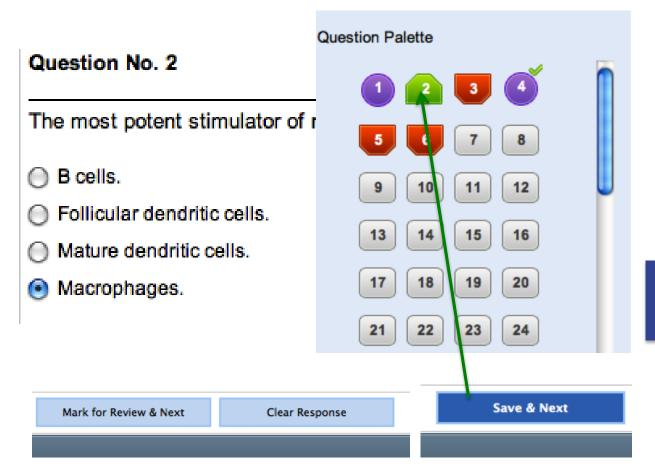
The inhibitor which inhibits protein synthesis both in eukaryotes and prokaryotes is:

- Diphtheria toxin.
- Puromycin.
- Fusidic acid.
- Chloramphenicol.

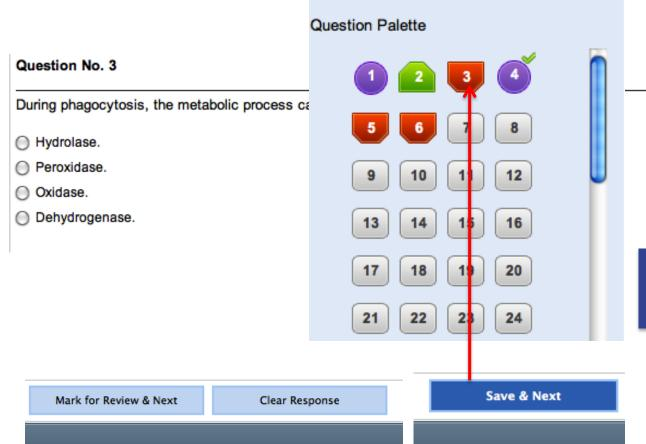
Answer using the Radio-buttons and check status on the palette at the right .



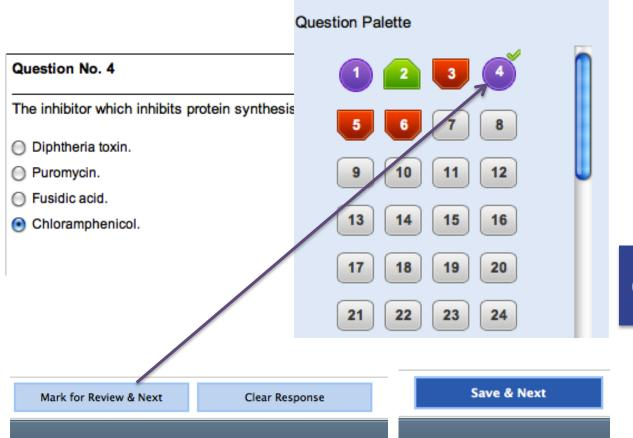
Question NOT answered
Marked for Review
Question considered as unanswered during evaluation



Question answered Saved Response will be evaluated and marked



- Question NOT answered
- Question considered as unanswered during evaluation



- Question answered
- Marked for Review
- Question considered as unanswered during evaluation

A SCHEDULE is annexed regarding, "SPECIFIED DISABILITY" clause (zc) of section 2, that states as under,

- 1. Physical disability
- A. Locomotor disability (a person's inability to execute distinctive activities associated with movement of self and objects resulting from affliction of musculoskeletal or nervous system or both), including—
 - (a) "leprosy cured person" means a person who has been cured of leprosy but is suffering from—
 - (i) loss of sensation in hands or feet as well as loss of sensation and paresis in the eye and eye-lid but with no manifest deformity;
 - (ii) manifest deformity and paresis but having sufficient mobility in their hands and feet to enable them to engage in normal economic activity;
 - (iii) extreme physical deformity as well as advanced age which prevents him/her from undertaking any gainful occupation, and the expression "leprosy cured" shall construed accordingly;
 - (b) "cerebral palsy" means a Group of non-progressive neurological condition affecting body movements and muscle coordination, caused by damage to one or more specific areas of the brain, usually occurring before, during or shortly after birth;
 - (c) "dwarfism" means a medical or genetic condition resulting in an adult height of 4 feet 10 inches (147 centimeters) or less;
 - (d) "muscular dystrophy" means a group of hereditary genetic muscle disease that weakens the muscles that move the human body and persons with multiple dystrophy have incorrect and missing information in their genes, which prevents them from making the proteins they need for healthy muscles. It is characterized by progressive skeletal muscle weakness, defects in muscle proteins, and the death of muscle cells and tissue;
 - (e) "acid attack victims" means a person disfigured due to violent assaults by throwing of acid or similar corrosive substance.

B. Visual impairment—

- (a) "blindness" means a condition where a person has any of the following conditions, after best correction—
 - (i) total absence of sight; or
 - (ii) visual acuity less than 3/60 or less than 10/200 (Snellen) in the better eye with best possible correction; or 92
 - (iii) limitation of the field of vision subtending an angle of less than 10 degree.
- (b) "low-vision" means a condition where a person has any of the following conditions, namely:—
 - (i) visual acuity not exceeding 6/18 or less than 20/60 upto 3/60 or upto 10/200 (Snellen) in the better eye with best possible corrections; or
 - (ii) limitation of the field of vision subtending an angle of less than 40 degree up to 10 degree.

C. Hearing impairment -

- (a) "deaf" means persons having 70 DB hearing loss in speech frequencies in both ears;
- (b) "hard of hearing" means person having 60 DB to 70 DB hearing loss in speech frequencies in both ears;
- D. "Speech and language disability" means a permanent disability arising out of conditions such as laryngectomy or aphasia affecting one or more components of speech and language due to organic or neurological causes.

- 2. Intellectual disability, a condition characterized by significant limitation both in intellectual functioning (reasoning, learning, problem solving) and in adaptive behavior which covers a range of every day, social and practical skills, including—
 - (a) "specific learning disabilities" means a heterogeneous group of conditions wherein there is a deficit in processing language, spoken or written, that may manifest itself as a difficulty to comprehend, speak, read, write, spell, or to do mathematical calculations and includes such conditions as perceptual disabilities, dyslexia, dysgraphia, dyscalculia, dyspraxia and developmental aphasia;
 - (b) "autism spectrum disorder" means a neuro-developmental condition typically appearing in the first three years of life that significantly affects a person's ability to communicate, understand relationships and relate to others, and is frequently associated with unusual or stereotypical rituals or behaviors.
- 3. Mental behavior,— "mental illness" means a substantial disorder of thinking, mood, perception, orientation or memory that grossly impairs judgment, behavior, capacity to recognize reality or ability to meet the ordinary demands of life, but does not include retardation which is a condition of arrested or incomplete development of mind of a person, specially characterized by sub normality of intelligence.
- 4. Disability caused due to—
 - (a) chronic neurological conditions, such as—
 - (i) "multiple sclerosis" means an inflammatory, nervous system disease in which the myelin sheaths around the axons of nerve cells of the brain and spinal cord are damaged, leading to demyelination and affecting the ability of nerve cells in the brain and spinal cord to communicate with each other;
 - (ii) "Parkinson's disease" means a progressive disease of the nervous system marked by tremor, muscular rigidity, and slow, imprecise movement, chiefly affecting middle-aged and elderly people associated with degeneration of the basal ganglia of the brain and a deficiency of the neurotransmitter dopamine.
 - (b) Blood disorder—
 - (i) "hemophilia" means an inheritable disease, usually affecting only male but transmitted by women to their male children, characterized by loss or impairment of the normal clotting ability of blood so that a minor would may result in fatal bleeding;
 - (ii) "thalassemia" means a group of inherited disorders characterized by reduced or absent amounts of hemoglobin.
 - (iii) "sickle cell disease" means a hemolytic disorder characterized by chronic anemia, painful events, and various complications due to associated tissue and organ damage; "hemolytic" refers to the destruction of the cell membrane of red blood cells resulting in the release of hemoglobin.
- 5. Multiple Disabilities (more than one of the above specified disabilities) including deaf blindness which means a condition in which a person may have combination of hearing and visual impairments causing severe communication, developmental, and educational problems.
- 6. Any other category as may be notified by the Central Government.

Note: Any amendment to the Schedule to the RPWD Act, 2016, shall consequently stand amended in the above schedule.

PROFORMA FOR OTHER BACKWARD CLASS (OBC) CERTIFICATE

(Certificate to be Produced by other Backward Classes applying for Admission to Central Educational Institutions (CEIs),
Under The Government of India)

This	is to certify that Shri /Smt./Kum		Son/Daughter of	
Shri/	/Smt	of Village/Town	District/Division	in the
		State belongs to the		
back	ward class under:			
(i)	Resolution No. 12011/68/93-BCC(C) dated 13/09/93.	dated 10/09/93 published in the	ne Gazette of India Extraordinary part I Sec	ction I No. 186
(ii)	Resolution No. 12011/9/94-BCC date Section I No. 163 dated 20/10/94.	ed 19/10/94-BCC dated 19/10/	94 published in the Gazette of India Extraor	dinary part I
(iii)	Resolution No. 12011/7/95-BCC date 25/05/95.	ed 24/05/95 published in the G	azette of India Extraordinary part I Section	I dated
(iv)	Resolution No. 12011/96/94-BCC da	ted 09/03/96.		
(v)	Resolution No. 12011/44/94-BCC da 11/12/96.	ted 06/12/96 published in the 0	Gazette of India Extraordinary part I Section	ı I No. 210 dated
(vi)	Resolution No. 12011/13/97-BCC da	ted 03/12/97.		
(vii)	Resolution No. 12011/99/94-BCC da	ted 11/12/97.		
(viii)	Resolution No. 12011/68/98-BCC da	ted 27/10/99.		
(ix)	Resolution No. 12011/88/99-BCC da dated 06/12/99.	ted 06/12/99 published in the 0	Gazette of India Extraordinary Part I Section	ı I No. 270
(x)	Resolution No. 12011/36/99-BCC da dated 04/04/2000.	ted 04/04/2000 published in th	e Gazette of India Extraordinary Part I Sect	ion I No. 71
(xi)	Resolution No. 12011/44/99-BCC da dated 21/09/2000.	ted 21/09/2000 published in th	e Gazette of India Extraordinary Part I Sect	ion 1 No. 210
(xii)	Resolution No. 12016/09/2000-BCC	dated 06/09/2001.		
(xiii)	Resolution No. 12011/01/2001-BCC	dated 19/06/2003.		
(xiv)	Resolution No. 12011/04/2002-BCC	dated 13/01/2004.		
(xv)	Resolution No. 12011/09/2004-BCC dated 16/01/2006.	dated 16/01/2006 published in	the Gazette of India Extraordinary Part I So	ection I No. 210
			y reside(s) in the	
	rict/Division of			
to th	e Government of India. Department of	Personnel & Training O.M. No	s (Creamy Layer) mentioned in Column 3 of b. 36012/22/93-Estt. (SCT) dated 08/09/93 latest notification of the Government of Ind	which is
Date	ed:		District Magistrate/Competen	t Authority Seal

NOTE:

- a. The Term Ordinarily used here will have the same meaning as in Section 20 of the Representation of the People Act, 1950.
- b. The authorities competent to issue Caste Certificates are indicated below:
 - District Magistrate/Additional Magistrate/Collector/Deputy Commissioner/Additional Deputy Commissioner/Deputy Collector/Ist Class Stipendiary Magistrate/Sub-Divisional Magistrate/ Taluka Magistrate/Executive Magistrate/Extra Assistant Commissioner (not below the rank of Ist Class Stipendiary Magistrate.)
 - ii. Chief Presidency Magistrate/Additional Chief Presidency Magistrate/Presidency Magistrate.
 - iii. Revenue Officer not below the rank of Tehsildar.
 - iv. Sub-Divisional Officer of the area where the candidate and/or his family resides.

FORM OF SC/ST CERTIFICATE PRESCRIBED

Form of certificate as prescribed in M.H.A., O.M., No. 42/21/49-N.G.S. dated the 28.1.1952, as revised in Dept. of Per-& A.R. letter No. 36012/6/76-Est. (S.CT), dated the 29.10.1977, to be produced by candidate belonging to a Scheduled Caste or a Scheduled Tribe in support of his/her claim.

CASTE CERTIFICATE

This is to certify that Shri/Smt./Kum.*		son/daug	hter*of	of
village/town*in d	listrict/Division *	of the	State/Union	Territory*
belongs to th	neCaste/Tribe	which is	recognised as a	a Scheduled
Caste/Scheduled Tribe* under:				

- The Constitution (Scheduled Caste) Order, 1950
- The Constitution (Scheduled Tribe) Order, 1950
- The Constitution (Scheduled Caste) (Union Territories) Order, 1951
- The Constitution (Scheduled Tribe) (Union Territories) Order, 1951

% 1. (as amended by the Scheduled Caste and Scheduled Tribes Lists (Modification) Order, 1956, the Bombay Reorganization Act, 1960, the Punjab Re-organization Act, 1966, the State of Himachal Pradesh Act, 1970 the North Eastern Areas (Re-organization) Act, 1971 and the Scheduled Castes and Scheduled Tribes Orders, (Amendment) Act, 1976). The Constitution (Jammu and Kashmir) Scheduled Caste Order, 1956.

- The Constitution (Andaman and Nicobar Islands) Scheduled Tribes Order, 1959.
- The Constitution (Dadra and Nagar Haveli) Scheduled Caste Order, 1962.
- The Constitution (Dadra and Nagar Haveli) Scheduled Tribes Order, 1962.
- The Constitution (Pondichery) Scheduled Caste Order, 1964
- The Constitution (Uttar Pradesh) (Scheduled Tribes) Order, 1967
- The Constitution (Goa, Daman & Diu) Scheduled Caste Order, 1968.
- The Constitution (Goa, Daman & Diu) Scheduled Tribes Order, 1968.
- The Constitution (Nagaland) Scheduled Tribes Order, 1970.
- The Constitution (Sikkim) Scheduled Caste Order, 1978.
- The Constitution (Sikkim) Scheduled Tribes Order, 1978.

% 2. Applicable in the case of Scheduled Caste/Schedule Tribe persons who have migrated from one State/ Union Territory Administration:

This ce	ertificate	is issued	on the	e basis	of the	Scheduled	Caste/	Schedu	uled Tribe	e certificate	issued	to Shr	1 /
Smt *			father/n	nother	of S	hri/Smt/Kum	1*		of	village/town*	·		in
District	/Division ⁴	of the S	State/Ur	nion Terr	itory*		wh	o belo	ngs to th	ieca	ste/trib	e which	ı is
recogni	sed as a	Schedul ed	Caste/S	cheduled	Tribe'	in the State	e/Union	1 Territ	ory*	is	sued by	the (na	me
of pres	cribed au	thority) vi	de their	No	d	ate %	3. Shri'	*/Smt.*	*/Kum*		and/	or his/h	er*
family	ordinary	y reside(s	in (i	village/to	own*		of	the	State/Uni	on Territor	y of		
									Signature.				

**Designation.....

(With seal of Office)

Please delete the words which are not applicable.

Please quiote specific Presidential Order.

Place

Date

- % Delete the paragraph which is not applicable.
- ** Should be signed by the Authorities empowered to issue Scheduled Caste/Scheduled Tribe certificates as specified above.

State/Union Territory

Note:-

 The information will appear in the website strictly as per time schedule laid down in the Prospectus. Telephonic queries / written requests prior to the scheduled date mentioned in the Prospectus regarding receipt of application, acceptance, hoisting of Admit Cards etc. will not be entertained.

For enquiries relating to Entrance Examination please contact:

Assistant Controller (Exams)

Examination Section

All India Institute of Medical Sciences (AIIMS)

Ansari Nagar, New Delhi -110 608

Tel: 26589900, 26588500 Extn. 4499, 6421, 6422 Fax: 011 2658 8789

www.aiimsexams.org

DISCLAIMER

The prospectus is a compilation of information obtained and collated from Examination and Academic Sections of AIIMS, New Delhi, other new AIIMS and related sources. Due care has been taken to faithfully reproduce the information provided by various sources.

The AIIMS, New Delhi disclAIIMS any liability towards any individual or group of individuals for any loss or damages caused due to him/her arising out of any action taken on the basis of any information contained in this prospectus that may be due to inadvertent omissions or errors or for any other reason whatsoever.

The AIIMS, New Delhi reserves the right to suitably modify, update or delete or add any part of the prospectus as may be considered necessary by the competent authorities.